Iran J Public Health, Vol. 51, No.4, Apr 2022, pp.746-757



Review Article

Allium Vegetables Intake and Risk of Breast Cancer: A Meta-Analysis

Jinhang Zhang¹, *Jing Yang²

Department of General Surgery, Fenghua TCM Hospital of Zhejiang Province, Fenghua, Zhejiang 315500, China
Department of Urology, Yuyao People's Hospital of Zhejiang Province, Yuyao, Zhejiang 315400, China

*Corresponding Author: Email: mymqq@aliyun.com

(Received 15 Oct 2021; accepted 11 Dec 2021)

Abstract

Background: Intake of allium vegetables may modify the risk of breast cancer. The aim of this study was to examine the association between allium vegetables intake and breast cancer risk via a meta-analysis.

Methods: PubMed, Web of Knowledge, Scopus and Chinese National Knowledge Infrastructure (CNKI) were electronically searched up to June 2021 to identify relevant studies. We used random-effect models to calculate pooled risk estimates and their 95% confidence intervals (CIs) for risk of breast cancer with allium vegetables intake.

Results: A total of 17 studies were included in this meta-analysis on the association of total allium vegetables, garlic and onion intake with breast cancer risk. The combined risk estimate of breast cancer for the highest vs lowest category of total allium vegetables, garlic and onion intake was 0.70 (95% CI: 0.49-0.91, P < 0.001), 0.77 (95% CI: 0.61-0.93, P = 0.016) and 0.75 (95% CI: 0.53-0.98, P < 0.001), respectively. A significant heterogeneity was found among studies for all three pooled analyses.

Conclusion: High intake of allium vegetables may be protective against the development of breast cancer. Further well-designed prospective studies are needed to confirm the results.

Keywords: Allium vegetables; Breast cancer; Garlic; Meta-analysis; Onion

Introduction

Breast cancer is the most common type of cancer and the leading cause of cancer-related deaths in females globally (1). In the past decades, breast cancer mortality was falling in most developed countries, while the incidence has been rising dramatically in several developing countries (2).

Westernization of diet is the one of the possible etiologic reasons for increased incidence in the developing countries, while there has been an ongoing controversy concerning the dietary components that should be reduced and the dietary modification that might contribute to the reduction of breast cancer risk (3). The European Prospective Investigation into Cancer and Nutrition cohort study (EPIC) suggested fruit and vegetable intake was negatively correlated with breast cancer risk (4). Allium vegetables is one of the most consumed vegetables in the world, including garlic, onions, leeks, and chives et al. Findings regarding the association of allium vege-



Copyright © 2022 Zhang et al. Published by Tehran University of Medical Sciences. This work is licensed under a Creative Commons Attribution-NonCommercial 4.0 International license.

(https://creativecommons.org/licenses/by-nc/4.0/). Non-commercial uses of the work are permitted, provided the original work is properly cited

tables consumption with breast cancer are rare and inconsistent. Some studies have shown that onion and garlic intake was inversely associated with breast cancer, but no such association has been found in other studies (5-12).

The purpose of this study was to identify and synthesize all publications evaluating the relationship between dietary intake of allium vegetables and breast cancer risk using the meta-analytic approach.

Methods

This meta-analysis follows the criteria of the Preferred Reporting Items for Systematic Reviews and Meta-Analyses statement (13). We searched the electronic databases PubMed, Web of Science, Scopus and Chinese National Knowledge Infrastructure (CNKI) for the publications up to June 2021 using the following free text words: (allium or garlic or onion or leek or scallion or Chinese chives) and breast cancer. We searched studies published in any language and checked references from these studies to identify other pertinent publications.

Two investigators independently reviewed all identified studies, and included them in this meta-analysis if all the following criteria were met: 1) cohort, nested case-control study, or case-control study design; 2) the exposure of interest was allium vegetables (including garlic, onion, leek, Chinese chives, and others); 3) the outcome of interest was breast cancer; (4) reported risk estimate and its 95% confidence interval (CI). The exclusion criteria were as follows: 1) experimental study; 2) letters or case reports; 3) articles that provided insufficient data or only information for cancer mortality. If there were multiple studies from the same population, we retained the one with the largest number of cases for analysis.

Two investigators extracted all data and resolved any discrepancy by consensus with a third reviewer. Information was recorded as follows: name of the first author and publication year, study design, the country in which the study was conducted, study period, number of case and participants, type of allium vegetables, measure of consumption, study quality, variables of adjustment and exposure assessment. Considering that breast cancer is a relatively rare disease, the relative risk (RR) was assumed approximately the same as OR, and the OR was used as the study outcome.

We assessed the methodological quality of each study using the Newcastle-Ottawa Quality Assessment Scale (http://www.ohri.ca/programs/clinical_epidemi

ology/oxford.asp). The checklist contains 8 items for the assessment of the patient selection, study comparability, and exposure (for case-control study) or outcome (for cohort study). The range of possible scores is 0–9. We assumed that studies with a score < 7 were of low quality.

We performed separate meta-analyses for: (i) total allium vegetables (the combined consumption of at least two types of allium vegetables), (ii) garlic, and (iii) onion. The OR estimates were pooled for the comparison between the studyspecific highest category of intake versus the lowest using the Der Simonian and Laird random effects model. Heterogeneity among studies was assessed with the Q-test and I^2 score (14). Power analysis was also conducted to detect the reliability of the meta-analyses' results according to the formula derived Tiebel bv (https://osf.io/w4xrs/). Power analysis was set that the P value of the power larger than 80% is acceptable. One study at a time was removed for sensitivity analysis to assess whether the results would be significantly affected by individual studies. The Galbraith plot was also used to detect the possible sources of heterogeneity, and a reanalysis was conducted with exclusion of the studies possibly causing the heterogeneity. Subgroup analyses were conducted by study design, geographic location, and number of included cases. Publication bias was quantitatively assessed using the tests already published (15, 16). All statistical analyses were performed using the STATA 12 software (StataCorp, College Station, TX, USA).

Results

Our literature search yielded 754 publications. Finally, this meta-analysis included 17 publications overall (5-12, 17-25) (Fig. 1). These studies were published between 1993 and 2020, including three prospective studies and 14 case-control studies (comprising a total of 4675 cases). Seven studies were conducted in China, one in Iran, six in Europe, and three in North America. Eight studies evaluated association of breast cancer risk with dietary intake of total allium vegetables intake, 7 studies with garlic intake, and 7 with onion intake. The quality scores of the 17 studies ranged from 5 to 8.

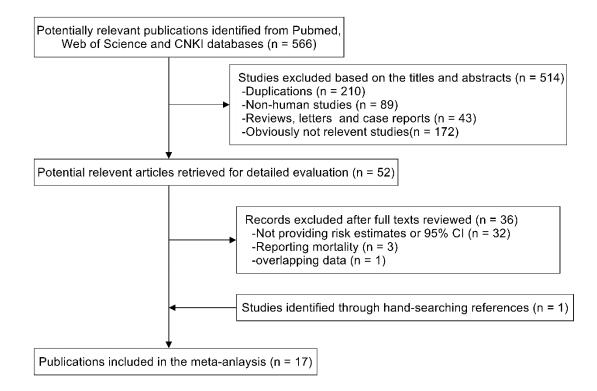


Fig. 1: Flowchart of study selection

Adjusted ORs are available for all studies. Each OR was adjusted for age, nine studies reported an estimate adjusted for parity, nine studies for age at menarche, eight studies for family history of breast cancer, and ten studies for total energy intake. Table 1 presents the characteristics of each study included in our meta-analysis.

Table 1: Characteristics of included epidemiological studies on dietary allium vegetables and risk of breast cancer

Authors and pub- lication year	Stu dy de- sign	Coun- try	Study peri- od	Case/s ubjects	<i>Type of</i> <i>Allium</i> <i>vegeta-</i> <i>bles</i>	Measure of consumption	Stud y qual ity	Variables of ad- justment	Exposure as- sessment
Levi et al. 1993	HC	Swit-	1990-	107/42	Garlic and	Low, medium,	6	Age, education and	Interview (50
	C	zer- land	1992	5	onion	high		total energy intake.	items FFQ)
Dorant et al. 1995	Co-	Neth-	1986-	469/21	Garlic	Garlic supple-	7	Age, parity, age at	Self-
	hort	erlands	1989	82	supple-	ments: Daily		menarche, age at	administered

					ments, onions,	intake Onions: g/day		first birth, age at menopause, artifi-	questionnaire (150 FFQ)
					leek	Leek: g/month		cially-induced men- opause, oral contra- ceptive use, history of benign breast disease, breast can- cer in mother, breast cancer in sister(s), alcohol consumption, Quetelet index, highest level of personal educatiom smoking status, dietary intake of vitamin C and 13-	
Chalier et al. 1998	HC C	France	1986- 1989	345/69 0	Garlic and onions	Frequency/week	6	carotene. Age, total calories intake, parity, weight, and corpo- real surface	Interview (38 items FFQ)
Franceschi et al. 1998	HC C	Italy	1991- 1996	2569/5 155	Cooked garlic	Low, medium, high	6	Age, center, year of interview, educa- tion, physical activi- ty, alcohol, energy intake, and parity.	Interview
Torres-Sánchez et al. 2000	HC C	Mexi- co	1994- 1995	198/39 6	Onion	Slice/day	6	Age at menarche, total energy intake, number of children and age at 1st birth, lifetime lactation, family history of breast cancer, Quetelet index	Interview (95 items FFQ)
Cao et al. 2001	PC C	China	1992- 1996	348/69 6	Onion	Frequent, infre- quent	7	Age, smoking, physical activity, age at menarche, parity and age at first birth, ever had live birth, depres- sion.	Interview
Malin et al. 2003	PC C	China	1996- 1998	1459/3 015	Allium	Highest vs low- est quintiles	8	Age, education, family history of breast cancer, histo- ry of breast fi- broadenoma, waist- to-hip ratio, menar- che age, physical activity, ever had live birth, age at first live birth, and total energy	Interviews (76 items FFQ)
Lee et al. 2005	HC C	China	1996- 1999	250/46 9	Allium	g/week	7	Age and education	Interview (100 items FFQ)
van Gils et al. 2005	Co- hort	Eu- rope	1992- 2002	3659/2 85526	Garlic and onion	Highest vs low- est quintiles	8	Age at menarche, center, energy in- take, current oral contraceptive use, current use of hor- mone therapy,	Self- administered questionnaire (85 items FFQ)

								menopausal status, smoking status, physical activity, and education	
Galeone et al. 2006	PC C	Italy and Swiss	1991- 2004	749/25 21	Garlic and onion	portions/week	7	Age, study center, education, BMI, energy intake, fami- ly history of breast or ovarian cancer, and parity.	Interview (78 items FFQ)
Zhang et al. 2009	PC C	China	2007- 2008	435/87 3	Allium	Highest vs low- est quartiles	7	Age at menarche, BMI, history of benign breast dis- ease, moth- er/sister/daughter with breast cancer, physical activity, passive smoking and total energy intake.	Interview (81 items FFQ)
Chen et al. 2011	PC C	China	2005- 2008	106/21 2	Garlic	Frequent, infre- quent, Never	5	Age, residence, mammary mass, depression, irregu- lar menstruation	Interview
Bao et al. 2012	PC C	China	1996- 1998	3443/6 917	Allium	Highest vs low- est quintiles	7	Total energy, age, education level, ever diagnosed with benign breast dis- ease, first-degree family history of breast cancer, par- ticipation in regular exercise, BMI, study phase (I and II), age at menar- che, menopausal status, parity, and total meat intake	Interview (76 items FFQ)
Lv et al. 2015	HC C	China	2013	95/380	Garlic	Times/week	7	Age, smoking, age at parity, soy intake, depression.	Interview (146 items FFQ)
Farvid et al. 2016	Co- hort	USA	1991- 2003	1347/4 4223	Onion	Servings/week	7	Age, race, history of breast cancer in mother or sisters, history of benign breast disease, smoking, height, physical activity, BMI at age 18, weight change since age 18, age at men- arche, parity and age at first birth, oral contraceptive use, menopausal status, menopausal hormone use, age at menopause, and intakes of alcohol and energy	Self- administered questionnaire (130 items FFQ

Pourzand et al. 2016	HC C	Iran	2012- 2013	285/58 2	Garlic and onion	g/day	6	Age, menopause, total calorie, dietary fat, dietary fiber, and body mass index	Interview (136 items FFQ)
Desai et al. 2020	PC C	Puerto Rican	2008- 2014	314/66 0	Allium	Low, medium, high	7	Age, education, parity, family histo- ry of breast cancer, BMI, age at menar- che, smoking, total energy	Interview

Abbreviation: HCC, hospital-based case-control study; PCC, population-based case-control study; BMI, body mass index

Total allium vegetables intake

The multivariable-adjusted ORs for each study and all studies combined for the highest vs lowest categories of total allium vegetables intake are shown in Fig. 2. Results from studies on total allium vegetables intake in relation to breast cancer risk were inconsistent, with significant heterogeneity ($I^2 = 84.8\%$, P < 0.001). The pooled OR of breast cancer for the highest vs lowest categories of total allium vegetables intake was 0.70 (95% CI, 0.49-0.91). With data provided by the 8 studies, the statistical power of 1.0 could be achieved. There was significant publication bias detected with Egger's (P = 0.029) and Begg's (P = 0.019, Fig. S1A) test (Supplementary figures are not published here. Interested readers may contact the corresponding author to reach the materials).

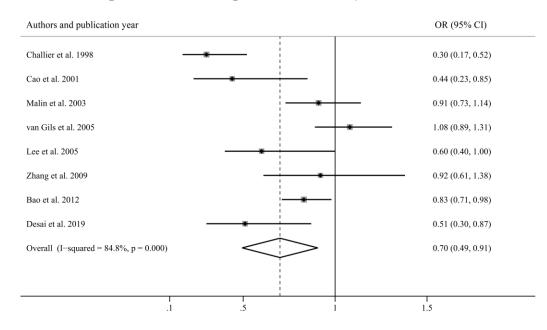


Fig. 2: A forest plot of the pooled OR for allium vegetables intake and breast cancer risk

We next performed sensitivity analysis to explore the source of the heterogeneity among studies of allium vegetables intake and breast cancer. The sensitivity analysis removing one study at a time and calculating the pooled ORs for the rest studies showed that no single study substantially influenced the pooled OR. Through the Galbraith plot, we noted that 2 studies (6, 20) were the major sources of heterogeneity (Fig. S2A), which reported the most positive and negative relationships, respectively. The summary OR varied little after excluding the 2 studies (OR = 0.72; 95% CI, 0.56-0.88) with no heterogeneity among studies. In the subgroup analyses, we pooled the OR by study design (cohort or case-control), geographical region (US, Europe and Asia), and number of included cases (\geq 300 or < 300). A statistically significant protective effect of allium vegetables intake on breast cancer was observed in case-control studies (OR = 0.64; 95% CI, 0.44-0.85),

while no such effect in cohort studies (OR = 1.08; 95% CI, 0.89–1.31). Also, the inverse associations were found in US (OR = 0.51; 95% CI, 0.30-0.87), Asia (OR = 0.76; 95% CI, 0.60-0.92), but not in Europe (OR = 0.99; 95% CI, 0.59-1.38). When stratifying by number of cases, the OR estimates showed allium vegetables intake was consistently associated with reduced risk of breast cancer (Table 2).

		Allium v	egetable	es		Ga	arlic		Onion				
	Ν	OR	I ² (%)	<i>P</i> -	Ν	OR	$I^{2}(\%)$	<i>P</i> -	Ν	OR	$I^{2}(\%)$	<i>P</i> -	
		(95%CI)	()	Value		(95%CI)	. ,	Value		(95%CI)	. ,	Value	
						Study design	1			~ /			
Cohort	1	1.08	-	-	1	0.75	-	-	1	0.95	-	-	
		(0.89-				(0.14-				(0.61-			
		1.31)				1.38)				1.47)			
Case-	6	0.64	81.8	<	6	0.77	67.7	0.009	6	0.73	94.2	<	
control		(0.44-		0.001		(0.60-				(0.49-		0.001	
		0.85)				0.94)				1.12)			
		,			Geo	graphical re	gion			,			
USA	1	0.51	-	-	-	-	-	-	2	0.53	95.4	<	
		(0.30-								(0.15-		0.001	
		0.87)								1.87)			
Asia	5	0.76	53.1	0.074	3	0.65	72.0	0.028	1	0.85	-	-	
		(0.60-				(0.20-				(0.53-			
		0.92)				1.10)				1.36)			
Europe	2	0.99	36.1	0.209	4	0.89	0	0.72	4	0.83	60.0	0.058	
-		(0.59-				(0.81-				(0.63-			
		1.38)				0.97)				1.09)			
						Samples							
≥ 300	6	0.71	86.8	<	3	0.90	0	0.895	4	0.98	0	0.515	
		(0.48-		0.001		(0.82-				(0.94-			
		0.94)				0.98)				1.02)			
< 300	1	0.60	-	-	4	0.65	60.4	0.056	3	0.49	73.2	0.024	
		(0.40-				(0.34-				(0.18-			
		1.00)				0.96)				0.80)			

Table 2: Subgroup analyses between the intake of allium vegetables, garlic, onion and the risk of breast cancer

Garlic intake

Seven studies reported results on garlic intake with breast cancer risk (7, 8, 10, 17, 21-23). The multivariable adjusted ORs of breast cancer for each study and all studies combined for the highest versus the lowest category of garlic intake are shown in Fig. 3. The summary ORs were 0.77 (95% CI, 0.61-0.93) for garlic intake in a randomeffects model, with significant heterogeneity (I = 61.5%, P = 0.016). The statistical power was 1.0. No publication bias was detected either with Begg's (P = 0.23, Fig. S1B) or Egger's test (P = 0.219). The sensitivity analysis removing one study at a time and calculating the pooled ORs for the rest studies showed that no single study substantially influenced the pooled OR. Through the Galbraith plot, we noted that no studies were identified as the major sources of heterogeneity (Fig. S2B).

In the subgroup analyses, the protective effect of garlic intake on breast cancer risk appeared limited to the case-control studies (OR = 0.77, 95%

CI = 0.60-0.94) and the European populations (OR = 0.89, 95% CI, 0.81-0.97). When stratified by number of cases, the significant protective effects of garlic intake on breast cancer were observed in both subgroups.

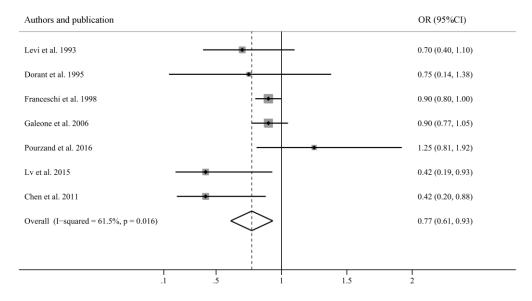


Fig. 3: A forest plot of the pooled OR for garlic intake and breast cancer risk

Onion intake

Figure 4 shows the results of onion intake and breast cancer risk. Seven studies reported results onion intake (7, 8, 10, 11, 17, 21, 24), and the

summary OR was 0.75 (95% CI: 0.53-0.98) in a random-effects model, with evidence of strong heterogeneity (P < 0.001, $I^2 = 93.1\%$).

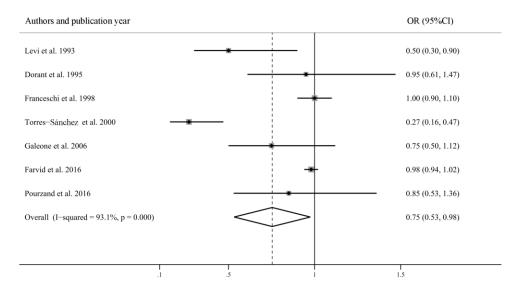


Fig. 4: A forest plot of the pooled OR for onion intake and breast cancer risk

Enough statistical power was reached ($P_{power} = 1.0$). The sensitivity analysis indicated that the no single study substantially influenced the pooled OR. Also, the Galbraith plot showed that 2 studies (11, 17) were the major sources of heterogeneity (Fig. S2C). The summary OR was 0.98 (95% CI, 0.94-1.01), and no significant heterogeneity existed (P = 0.617, $I^2 = 0\%$) after excluding the 2 studies. A borderline publication bias was detected with Begg's (P = 0.035, Fig. S1C) but not with Egger's test (P = 0.077). The subgroup analyses consistently showed that onion intake was not associated with incidence of breast cancer except for studies including cases less than 300 (OR = 0.49; 95% CI, 0.18-0.80) (Table 2).

Discussion

Several meta-analyses have assessed the association between allium vegetables, garlic, and onion intake and risk of other cancers (26-28). High intake of allium vegetables intake may reduce the risk of gastric cancer (27). Zhou et al. (28) found a significantly decreased risk of prostate cancer for intake of allium vegetables and garlic but not onions. Another meta-analysis of observational studies found an inverse association between allium vegetables intake and the risk of squamous cell carcinoma of the upper aerodigestive tract, but this relation was unclear for esophageal adenocarcinoma (26). However, findings from epidemiological studies were inconsistent concerning the associations of allium vegetables and the risk of breast cancer. The present meta-analysis indicated that increased allium vegetables, garlic, and onion intake might be significantly associated with a lower risk of breast cancer.

There was significant heterogeneity among all three pooled analyses, which could distort the associations. The heterogeneity might be caused by differences in the definition of the highest category of consumption, exposure range, and dietary assessment methods (interview vs selfadministered questionnaire) in each study. When we removed the studies that obviously contribut-

ed to the heterogeneity through the Galbraith plot and then repeated the meta-analysis, the significant inverse relationship persisted for analysis of allium vegetables, but did not exist for onion without any significant heterogeneity. These results indicated our findings were less robust and more likely affected by the heterogeneity for onion intake analysis. In the subgroup analysis, we found a significant risk reduction from casecontrol studies, but no association from cohort studies for each analysis (totally three cohort studies were included), indicating that our conclusion was dependent on case-control studies. In general, cohort studies provide stronger evidence regarding an association than case-control studies which are more prone to recall and selection bias. Therefore, further well-designed cohort studies are warranted.

Our results are in line with the inhibitory role of allium-derived compounds on breast carcinogenesis. Allium vegetables are rich in a variety of bioactive substances, such as organosulfur compounds and flavonoids, which have shown beneficial effects against various cancers (29). Diallyl trisulfide, a natural organosulfur compound from garlic, exhibits effective antitumor properties (30). Preclinical studies have reported protective effects of diallyl trisulfide against breast cancer in "in vivo" and "in vitro" models via numerous mechanisms, including inhibition of cell proliferation, alteration of enzyme activities, and immune modulation (31-33). S-allylcysteine, a compound found in onions, has been suggested to suppress cell proliferation, adhesion and invasion in cultured human breast-cancer cells (34). Quercetin, also a constituent of onions, modulates several signal pathways to reduce the progression of breast cancer cells (35). Allicin, a component of garlic, has the ability to inhibit proliferation of the MCF-7 human breast cancer cell lines (36). Both onion and garlic have free radical scavenging activities, which is another proposed anticancer mechanism (37).

The strengths and limitations should be acknowledged before generalizing the results of this meta-analysis. To begin with, this is the first meta-

analysis to assess the relationship between allium vegetables intake and risk of breast cancer. Another strength is that most of the included studies applied an interview-administered questionnaire. It is believed that self-reported questionnaires for food assessment might lead to some misclassification of participants in terms of exposure. Furthermore, the pooled sample size for this metaanalysis was large enough to obtain sufficient statistical power. In the meanwhile, the present study also has several limitations. First, the metaanalysis cannot solve the problem of confounding factors inherent in the study. Although individual studies in this meta-analysis have considered at least 3 potential confounding factors, only half of the studies included in the meta-analysis controlled for parity and age at menarche, which may bias the results. No separate analyses in strata of adjustment for parity and age at menarche were possible given the limited number of studies stratifying on such covariates. Second, we were unable to perform a dose-response analysis because the original data form included studies used different units to report allium vegetables intake (grams, portions or servings), or it was reported as frequency of consumption with no information on the portion size. Third, regarding publication bias, although no such bias was detected for the meta-analyses on garlic, both the analysis of allium vegetables and onion intake showed a publication bias of significance. However, given the small number of studies in the stratified analvsis, the validity of publication bias testing should be interpreted with caution. Fourth, there are significant differences in the bioavailability and activity of bioactive compounds if allium vegetables are consumed raw or cooked, and by different modalities of cooking (38). For example, a study reported that the allicin concentration was higher in fresh than in heated raw garlic extracts, resulting in a greater anti-inflammatory effect and the flavonoid content in onions is significantly reduced by frying, sautéing, boiling, steaming, microwaving, and dehydrating (39). However, most studies did not provide information in terms of cooking methods except for one (8).

Due to the limitations mentioned above, better designed prospective research with strict control of confounders should be conducted to confirm our findings in the future. In addition, these future studies should focus on assessing the doseresponse analysis, clarifying potential biological mechanisms, providing hypotheses on the lag time necessary for the causal relationship, and then instruct clinicians about breast cancer prophylaxis.

Conclusion

High allium vegetables intake, including garlic and onion, were associated with lower risk of breast cancer. Caution is needed in interpreting the association, which might be due to measurement errors, uncontrolled confounders, or publication bias.

Journalism Ethics considerations

Ethical issues (Including plagiarism, informed consent, misconduct, data fabrication and/or falsification, double publication and/or submission, redundancy, etc.) have been completely observed by the authors.

Acknowledgements

The study received no financial support.

Conflict of interest

The authors declare that there is no conflict of interest.

References

- Ghoncheh M, Pournamdar Z, Salehiniya H (2016). Incidence and Mortality and Epidemiology of Breast Cancer in the World. *Asian Pac J Cancer Prev*, 17(S3): 43-46.
- DeSantis CE, Ma J, Gaudet MM, et al (2019). Breast cancer statistics, 2019. CA Cancer J Clin, 69(6): 438-451.

- 3. Mourouti N, Kontogianni MD, Papavagelis C, et al (2015). Diet and breast cancer: a systematic review. *Int J Food Sci Nutr*, 66(1): 1-42.
- 4. Emaus MJ, Peeters PH, Bakker MF, et al (2016). Vegetable and fruit consumption and the risk of hormone receptor-defined breast cancer in the EPIC cohort. *Am J Clin Nutr*, 103(1): 168-177.
- Bao PP, Shu XO, Zheng Y, et al (2012). Fruit, vegetable, and animal food intake and breast cancer risk by hormone receptor status. *Nutr Cancer*, 64(6): 806-819.
- Challier B, Perarnau JM, Viel JF (1998). Garlic, onion and cereal fibre as protective factors for breast cancer: a French case-control study. *Eur J Epidemiol*, 14(8): 737-747.
- Dorant E, van den Brandt PA, Goldbohm RA (1995). Allium vegetable consumption, garlic supplement intake, and female breast carcinoma incidence. *Breast Cancer Res Treat*, 33(2): 163-170.
- 8. Franceschi S, Parpinel M, La Vecchia C, et al (1998). Role of different types of vegetables and fruit in the prevention of cancer of the colon, rectum, and breast. *Epidemiology*, 9(3): 338-341.
- Lee MM, Chang IY, Horng CF, et al (2005). Breast cancer and dietary factors in Taiwanese women. *Cancer Causes Control*, 16(8): 929-937.
- Pourzand A, Tajaddini A, Pirouzpanah S, et al (2016). Associations between Dietary Allium Vegetables and Risk of Breast Cancer: A Hospital-Based Matched Case-Control Study. *J Breast Cancer*, 19(3): 292-300.
- Torres-Sanchez L, Lopez-Carrillo L, Lopez-Cervantes M, et al (2000). Food sources of phytoestrogens and breast cancer risk in Mexican women. *Nutr Cancer*, 37(2): 134-139.
- 12. Zhang CX, Ho SC, Chen YM, et al (2009). Greater vegetable and fruit intake is associated with a lower risk of breast cancer among Chinese women. *Int J Cancer*, 125(1): 181-188.
- 13. Moher D, Liberati A, Tetzlaff J, et al (2009). Preferred reporting items for systematic reviews and meta-analyses: the PRISMA statement. *PLaS Med*, 6(7): e1000097.
- 14. Higgins JP, Thompson SG, Deeks JJ, et al (2003). Measuring inconsistency in metaanalyses. *BMJ*, 327(7414): 557-560.
- 15. Egger M, Davey Smith G, Schneider M, et al (1997). Bias in meta-analysis detected by a

simple, graphical test. BMJ, 315(7109): 629-634.

- Begg CB, Mazumdar M (1994). Operating characteristics of a rank correlation test for publication bias. *Biometrics*, 50(4): 1088-1101.
- Levi F, La Vecchia C, Gulie C, et al (1993). Dietary factors and breast cancer risk in Vaud, Switzerland. *Nutr Cancer*, 19(3): 327-335.
- Cao KJ, Wu YL, Ma GS, et al (2001). A casecontrol study on risk factors of female breast cancer in Guangzhou. *China Cancer*, 10(12): 702-704.
- Malin AS, Qi D, Shu XO, et al (2003). Intake of fruits, vegetables and selected micronutrients in relation to the risk of breast cancer. *Int J Cancer*, 105(3): 413-418.
- 20. van Gils CH, Peeters PH, Bueno-de-Mesquita HB, et al (2005). Consumption of vegetables and fruits and risk of breast cancer. *JAMA*, 293(2): 183-193.
- Galeone C, Pelucchi C, Levi F, et al (2006). Onion and garlic use and human cancer. *Am J Clin Nutr*, 84(5): 1027-1032.
- 22. Chen QL, Song CY, Wang JH (2011). Risk factors of breast cancer in females in Pinghu, Zhejiang province. *Disease Surveillance*, 26(6): 496-498.
- 23. Lv S, Mao J, Luo T, et al (2015). Case-control study for risk factors of breast cancer in women living in a district of Shanghai. *Chinese Primary Health Care*, 29(3): 36-38.
- 24. Farvid MS, Chen WY, Michels KB, et al (2016). Fruit and vegetable consumption in adolescence and early adulthood and risk of breast cancer: population based cohort study. *BMJ*, 353:i2343.
- Desai G, Schelske-Santos M, Nazario CM, et al (2020). Onion and Garlic Intake and Breast Cancer, a Case-Control Study in Puerto Rico. *Nutr Cancer*, 72(5): 791-800.
- 26. Guercio V, Turati F, La Vecchia C, et al (2016). Allium vegetables and upper aerodigestive tract cancers: a meta-analysis of observational studies. *Mol Natr Food Res*, 60(1): 212-222.
- 27. Turati F, Pelucchi C, Guercio V, et al (2015). Allium vegetable intake and gastric cancer: a case-control study and meta-analysis. *Mol Nutr Food Res*, 59(1): 171-179.
- Zhou XF, Ding ZS, Liu NB (2013). Allium vegetables and risk of prostate cancer: evidence from 132,192 subjects. *Asian Pac J Cancer Prev*,

14(7): 4131-4134.

- 29. Thomson M, Ali M (2003). Garlic [Allium sativum]: a review of its potential use as an anticancer agent. *Curr Cancer Drug Targets*, 3(1): 67-81.
- Puccinelli MT, Stan SD (2017). Dietary Bioactive Diallyl Trisulfide in Cancer Prevention and Treatment. *Int J Mol Sci*, 18(8):1645.
- Na HK, Kim EH, Choi MA, et al (2012). Diallyl trisulfide induces apoptosis in human breast cancer cells through ROS-mediated activation of JNK and AP-1. *Biochem Pharmacol*, 84(10): 1241-1250.
- Kiesel VA, Stan SD (2017). Diallyl trisulfide, a chemopreventive agent from Allium vegetables, inhibits alpha-secretases in breast cancer cells. *Biochem Biophys Res Commun*, 484(4): 833-838.
- Li X, Meng Y, Xie C, et al (2018). Diallyl Trisulfide inhibits breast cancer stem cells via suppression of Wnt/beta-catenin pathway. J Cell Biochem, 119(5): 4134-4141.

- Gapter LA, Yuin OZ, Ng KY (2008). S-Allylcysteine reduces breast tumor cell adhesion and invasion. *Biochem Biophys Res Commun*, 367(2): 446-451.
- Ezzati M, Yousefi B, Velaei K, et al (2020). A review on anti-cancer properties of Quercetin in breast cancer. *Life Sci*, 248:117463.
- Ghodrati Azadi H, Ghaffari SM, Riazi GH, et al (2008). Antiproliferative activity of chloroformic extract of Persian Shallot, Allium hirtifolium, on tumor cell lines. *Cytotechnology*, 56(3): 179-185.
- Antony ML, Singh SV (2011). Molecular mechanisms and targets of cancer chemoprevention by garlic-derived bioactive compound diallyl trisulfide. *Indian J Exp Biol*, 49(11): 805-816.
- Song K, Milner JA (2001). The influence of heating on the anticancer properties of garlic. J Nutr, 131(3s): 1054S-1057S.
- Shang A, Cao SY, Xu XY, et al (2019). Bioactive Compounds and Biological Functions of Garlic (Allium sativum L.). *Foods*, 8(7):246.