

# **ORIGINAL ARTICLE**

# Psychometrics of Questionnaires Designed for the Evaluation of Safety Levels and Safety Culture Case Study: Power Plant Generator Manufacturing Company

Saadollah Andishe  $^1$ , Mohammad Javad Jafari  $^{1*}$ , Fatemeh Fasih Ramandi  $^2$ , Soheila Khodakarim  $^3$ , Ali Salehi  $^1$ 

Received September 08, 2021; Revised November 19, 2021; Accepted November 22, 2021

This paper is available on-line at <a href="http://ijoh.tums.ac.ir">http://ijoh.tums.ac.ir</a>

# **ABSTRACT**

The psychometrics of instruments in safety performance evaluation is essential for the accreditation of an organization's safety evaluation and has been emphasized in many studies. Psychometrics pertains to the validity and reliability of an evaluation instrument and describes its precision and consistency. The aim of the present study was to evaluate the psychometrics of safety level and safety culture questionnaires to provide a reliable and valid instrument for safety performance evaluation in industries. This descriptive cross sectional study was conducted with the intention of psychometric instruments used to evaluate the safety level and the safety climate at the Mapna Pars power plant generator manufacturing and engineering company. The face validity of the questionnaires was analyzed quantitatively and qualitatively. In the quantitative method, the importance of the influence score was applied and the content validity was calculated using the Lawshe method. Content Validity Ratio (CVR) and Content Validity Index (CVI) were also used. For this purpose, elicitation was obtained from experts within the professional health and safety community. The reliability of the instruments was determined via the Cronbach's alpha test and the Interclass Correlation Coefficient (ICC) test. Finally, the standardized questionnaires were used to evaluate the safety level and safety climate of the industry as a case study. The obtained data were analyzed using SPSS software solution v20. Based on the quantitative face validity results obtained at the Mapna Pars Company, one question was removed from each of the final instruments. The content reliability analysis revealed that the safety level questionnaire had a CRI of 0.99, CVR of 0.91, and was accepted. The safety climate questionnaire had an acceptable CVI of 0.95 and an acceptable CVR of 0.82. Regarding the reliability analysis, a Cronbach's alpha of 0.72 and 0.89 was obtained for the safety level questionnaire and the safety climate questionnaire, respectively. It can be concluded that both questionnaires had an acceptable level of internal consistency. The re-application of the questionnaires after two weeks revealed a relatively consistent safety level (ICC=0.90) and safety climate (ICC=0.74). Analyzing the data obtained in the present study showed that the safety level questionnaire with 66 questions and the safety climate questionnaire with 93 questions had acceptable validity and reliability. Thus, it may provide a useful approach for safety evaluations in similar industries.

**KEYWORDS**: Safety level, Safety climate, Safety performance, Power plant generator manufacturing



<sup>&</sup>lt;sup>1</sup> Department of Occupational Health Engineering, School of Health and Safety, Shahid Beheshti University of Medical Sciences, Tehran, Iran

<sup>&</sup>lt;sup>1\*</sup> Department of Occupational Health Engineering, School of Health and Safety, Shahid Beheshti University of Medical Sciences, Tehran, Iran

<sup>&</sup>lt;sup>2</sup> Department of Occupational Health Engineering, School of Public Health, Tehran University of Medical Sciences, Tehran, Iran

<sup>&</sup>lt;sup>3</sup> Department of Epidemiology, School of Health and Safety, Shahid Beheshti University of Medical Sciences, Tehran, Iran

# INTRODUCTION

The safety climate has recently become a leading indicator in high-risk enterprises. Unlike lagging indicators, which are only relevant after an incident has already occurred, the safety climate indicator can provide useful information regarding the potential dangers within the enterprise and has received much attention. The aim of safety climate evaluation was the identification and prospective management of issues related to occupational safety and the monitoring of changes and repercussions thereof [1].

The concept of the safety climate as a multidimensional factor in occupational safety was first introduced in 1980. Later, especially after the Chernobyl incident, numerous studies were conducted on safety climate evaluation and the various affecting factors [2]. The overall concept of the safety climate involves the perceptions and presumptions of workers regarding their work environment, the level of interest and attention paid by management regarding safety issues, and their level of participation in risk control and mitigation [3-5]. In other words, safety climate evaluation is an attempt in identifying weak points in safety and also opportunities for their mitigation [2].

Zohar believed that there was a correlation between safety climate scores and the performance of incident prevention programs and safety measures. Zohar claimed a direct relationship between safety climate and the actual level of safety within an enterprise (3,6-8). Many instruments have been accredited for the assessment of safety climate, of which, the Safety Climate Assessment Questionnaire of the British Health and Safety Executive devised in 2001 was a notable example. The psychometrics and accreditation of this questionnaire were conducted by Jafari et al., in a mining complex in Iran [9-10].

Safe worker behavior is a specific type of occupational behavior that reflects the extent of the worker's awareness regarding his safety or the safety of his peers while also showing how important this is to him. Various instruments have been designed for safety performance evaluation. Barkhordari et al., conducted

Corresponding author: Mohammad-Javad Jafari E-mail: mj.jafari1952@gmail.com

a study in which they expanded an instrument for analyzing safety performance using active indicators [11-12]. Eskandari et al., also accredited an instrument for estimating the level of safety based on the organizational, personal, and environmental factors using a specific weight to each indicator [13].

Psychometrics or psychometrics evaluate the validity and reliability of an assessment instrument and describe its stability and precision. Validity determines the degree to which an instrument can measure that which it claims to measure. In general, a questionnaire measurement validity reflects the precision of the concepts presented in different sections of the questionnaire compared to other measurement instruments. Validity was measured using four methods which included criterion-related validity, construct validity, content validity, and face validity [14-15].

Reliability reflects the repeatability of the results. In other words, to what extent does the instrument give the same results each time. Many methods exist for the reliability evaluation which includes test-retest reliability, parallel forms reliability, Rater reliability, and internal consistency reliability. The internal consistency reliability further includes Cronbach's alpha and Kuder-Richardson's Formula 20 and 21 [16-17].

The psychometrics of instruments designed for the safety performance evaluation in enterprises was essential for the accreditation of the safety evaluations and has been emphasized in many studies [18-21]. However, in investigating the constituent aspects of a safety climate, a main group of researchers used self-reporting questionnaires based on their own definition of a safety climate and then proceed to analyze the results. Therefore, the psychometrics of the safety performance questionnaires is a necessity due to its importance to determine the safety performance of an enterprise or organization. Thus, this approach played a significant role in designing the fundamental aspects of questionnaires for the safety climate, safety culture, safety level, and safe behavior evaluation [1-22].

In the studies in industrial safety, Guldenmund stated that only face validity was considered in most of the assessments performed on safety climate evaluation instruments, and the psychometrics or the construct validity of these instruments were mostly neglected [22-23]. Considering the above-mentioned issues, the present study was conducted to standardize the Eskandari's et al., safety level questionnaires and the safety climate questionnaires of the British Health and Safety Executive using approved statistical methods. So a valid and reliable questionnaire may be devised which can evaluate the level of safety and the climate of safety at the Mapna Pars company or other similar enterprises.

# MATERIALS AND METHODS

This descriptive cross sectional study was conducted at the Mapna Pars Company (manufacturing of power plant generators) in 2018 to standardize the instruments used for the evaluation of the safety level and safety climate indicators. Employees with 3 or more years of work experience and the ability to work in different stations were selected as inclusion criteria (rotor and stator manufacturing, generator assembly, machining, metal structure manufacturing, machining).

Participants were informed on how to complete the questionnaires in the form of a training course before the study was conducted. The minimum sample size per manufacturing workshop was 70 with a total of 280 participants overall (Equation 1). Data analysis was performed using SPSS version 20 and Excel 2010. Cronbach's alpha test and the test-retest method were used for the reliability evaluation of the questionnaire.

$$n = [\frac{z_1 - \frac{\alpha}{2} + z_1 - \beta}{C}]^2 \qquad \qquad \text{Equation (1)}$$

#### **Instruments**

Eskandari's et al., safety level indicator assessment questionnaire was only validated for use in the petrochemical sector [13]. Therefore, this instrument was designed to assess the safety level of an enterprise using 67 questions based on personal, organizational, and environmental factors. The accredited safety climate questionnaire devised by the British Health and Safety Executive was also used in the present study [9]. Due to the lack of validity of this

questionnaire, we re-accredited it at the Mapna Pars Company. This safety climate questionnaire had 94 questions which evaluated 8 safety climate factors, including training and competence, production pressure, communications, participation (intervention) of personnel in health and safety issues, managerial commitment, suitability of approaches and health and safety regulations, rule violations, and state of safety.

#### Instrument Psychometrics and Validation:

Figure 1 shows the safety level and safety climate questionnaires psychometrics process at the Mapna Pars Company. As can be seen, face validity, content validity, internal consistency reliability, and the stability of both questionnaires are evaluated. Qualitative face validity was obtained from experts in the field and also workers in the relevant industry. Ouantitative Face validity was obtained using the impact score method via the Likert scale. The questionnaires were then presented to the target group (n=20) to determine their face validity. In the impact score method, an impact score was obtained by multiplying the frequency of an item by the impact of an item. An impact score above 1.5 means that the item was suitable for later analyses and will be kept [24-25].

In order to assess validity, 11 experts in the field (7 safety experts, 2 occupational health experts, and 2 educational administers) were voluntarily involved in the study. The qualitative content validity of the questions was re-evaluated multiple times and necessary revisions were made with the consultation of the expert group. The quantitative validity of the questionnaire was calculated based on the experts' opinions and according to CVR and CVI. Expert elicitation regarding the importance of each question classified as "necessary", "useful unnecessary" and "unnecessary" to calculate CVR according to the equation in Figure 1. In this equation, ne is the number of experts who deem the question to be necessary and N is the total number of experts who have opined on the question. A minimum acceptable CVR value of 0.59 was obtained as per the Lawshe table [26]. The criteria of the content validity indicator were determined within a Likert scale and according to the opinions of the experts. In this indicator, the verdict and acceptability of the questions depend on the CVI score obtained, like those above 0.79 were deemed suitable, those between 0.70 and 0.79 were considered as questionable and thus in need of revision and those below 0.70 were unacceptable and needed to be removed [27].

Reliability was measured based on the repeatability and reproducibility, with a reliability coefficient of 0 reflecting a lack of reliability and a coefficient of 1 suggesting a 100% reliability. The internal and external consistency of the questionnaire was obtained via the Cronbach's alpha and the Interclass correlation coefficient (ICC) which was also referred to as the testretest method. A Cronbach's alpha above 0.7 means that the questionnaire has acceptable reliability. The numerical value of Cronbach's alpha was equal to the mean reliability coefficient which was obtained from

all possible combinations of questions after being divided by two. Cronbach's alpha is a reliability measure that requires a single run of the test to provide a reliability estimate.

As for external reliability, a test-retest was applied which measures how cohesive two identical values are at two different times [24-28]. For this, the validated draft of the questionnaire was given to 30 workers and two weeks later they were asked to answer the questionnaires again. Finally, after validation and psychometrics of the instruments, the safety level, and safety climate indicators were estimated for the 280 workers employed in the four sections of the Mapna Pars factory.

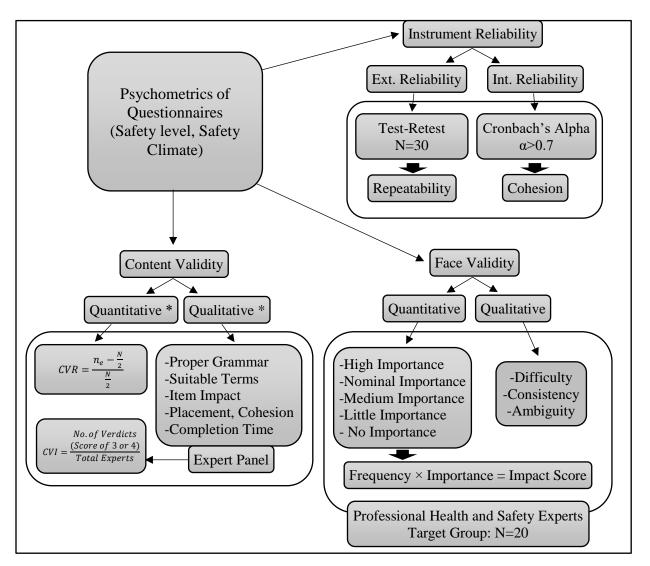


Fig 1. The instrument psychometrics flowchart [25-28]

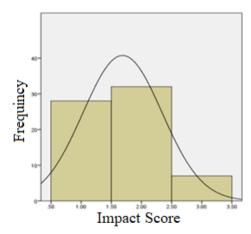
# **RESULTS**

Table 1 presents the characteristics of the workers participating in the face validity evaluation of the questionnaires. According to the results of the face validity evaluation, the safety level questionnaire had a mean impact score of 2.25 with a standard deviation of 0.53. The highest impact score (3.6) belonged to question 28 while the lowest (1.1) belonged to question 41. The safety climate questionnaire had a

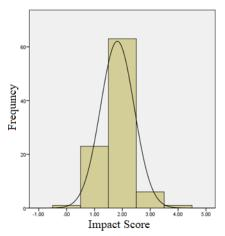
mean impact score of 2.20 with a standard deviation of 0.50. Question 53 had the highest impact score (4) and question 75 had the lowest (0.60). The results of the quantitative face validity evaluation showed that in each questionnaire, at least one question did not obtain an acceptable score (1.5) and was removed from the final revision. Figures 2 and 3 show the impact score distribution for each questionnaire.

Table 1. Characteristics of workers participating in the face validity evaluation of the questionnaires (n=20).

No	Education	Count	<b>Employment Duration</b>				Age			
NU	Education	Count	Mean	SD	Min	Max	Mean	SD	Min	Max
1	Diploma	11	12.90	4.25	7	19	37.27	5.83	27	44
2	Associate	6	11.83	5.34	6	21	38.16	7.54	28	50
3	Bachelor	3	5.00	1.00	4	6	29.66	1.52	28	31



*Fig 2*. Impact score distribution (Safety level questionnaire)



**Fig 3.** Impact score distribution (Safety climate questionnaire)

Table 2 shows the characteristics of the experts participating in the content validity evaluation of the questionnaires. Table 3 shows CVR and CVI values

obtained for the two questionnaires. The safety level and safety climate questionnaires had a CVI of 0.99 and 0.95 along with a CVR of 0.91 and 0.82, respectively.

Table 2. Characteristics of the experts participating in the content validity evaluation

		Age					Employment Duration			
		Count	Mean	SD	Min	Max	Mean	SD	Min	Max
	Male	9	33.44	7.17	28	52	8.44	5.93	5	24
Gender	Female	2	40.00	7.07	35	45	17.00	8.48	11	23
F1	Bachelor	6	34.16	8.88	28	52	9.33	7.31	5	24
Education	Master	5	35.20	5.80	30	45	10.80	7.08	6	23
	Administrator	2	43.50	12.02	35	52	17.50	9.19	11	24
Title	Occupational Health	2	38.00	9.89	31	45	14.50	12.02	6	23
	Safety	7	31.14	2.03	28	34	6.57	1.27	5	9

Table 3. CVR and CVI values obtained for the two questionnaires

			Mean	SD	Max	Min
	(	CVR	0.91	0.12	0.45	1.00
Cofety Level		Related	0.99	0.01	0.90	1.00
Safety Level	CVI	Simple	0.99	0.02	0.90	1.00
		Clear	0.99	0.01	0.90	1.00
	(	CVR	0.82	0.15	0.45	1.00
Cafata Climata		Related	0.95	0.05	0.81	1.00
Safety Climate	CVI	Simple	0.96	0.06	0.80	1.00
		Clear	0.94	0.06	0.81	1.00

Based on the reliability evaluation results, a Cronbach's alpha of 0.72 and 0.89 was obtained for the safety level and safety climate questionnaires, respectively. This indicated an acceptable internal

consistency. The re-application of the questionnaires after two weeks showed a consistent safety level (ICC=0.90) and safety climate (ICC=0.74).

Table 4. Internal consistency and stability of the two questionnaires

Questionnaire	Cronbach's Alpha	ICC
Safety Level	0.718	0.896
Safety Climate	0.893	0.739

# RESULTS AND CONCLUSION

Site managers and safety administrators were always interested to get information about the level of safety in industrial sites. Various instruments have been designed for the assessment of the safety level including instruments based on the structural equation modeling. Some of these models give specific weight to factors involved in safety [29]. The reliability of these instruments and especially the relationship between the estimated safety level and the actual safety performance of the assessed site were a major challenge associated with these instruments [30-31].

In the present study, the validity of the questionnaires was determined using the Lawshe method and via CVR and CVI calculations while the reliability of the questionnaires was determined via Cronbach's alpha and the ICC test.

In the present study, same as the findings of Jafari's et al., [10], we used the impact factor score for determining the face validity of the safety level questionnaire. Any question with an impact factor score of less than 1.5 was removed. Question 41 of the safety level questionnaire was removed since, in the particular industry chosen, workers were rarely exposed to biological or infectious materials. In the safety climate questionnaire, question 75 (I have received rewards for breaking rules) was deemed

unimportant by the workers of Mapna Pars and did not obtain an acceptable score.

Content validly evaluation showed that 66 remaining questions in the safety level questionnaire had a CVI of 0.99 and a CVR of 0.91 while 93 remaining questions in the safety climate questionnaire had a CVI of 0.95 and a CVR of 0.82 which were all acceptable. This approach was used in similar studies conducted by Hoseini et al., [32]. It should be noted that the CVR and CVI of both questionnaires were above the acceptable 0.7 value [26]. Also, the CVR obtained for two questionnaires was higher than the CVR obtained in a similar study conducted by Hoseinzade et al., which evaluated the validity and reliability of occupational failures using the Lawshe method [33].

The content validity of the questionnaires was also evaluated by 11 members of the Mapna Pars health and safety panel. This exceeded the 5-member minimum and the 10-member average usually seen in similar studies [34].

Based on the results of the present study, acceptable internal consistency reliability existed between the questions of the questionnaires. Most studies use Cronbach's alpha coefficient for reliability evaluation. Lu et al., [35] found a Cronbach's alpha of 0.89 to 0.95

for the safety climate questionnaire used in the container transportation industry. Hoseini et al., reported a Cronbach's alpha of 0.86 for the safety attitude questionnaire used in their study [32]. Hoseinzade et al., [33] mentioned earlier a Cronbach's alpha of 0.96 in their study. Although the Cronbach's alpha obtained in the present study (0.72 and 0.89) was lower than that of similar studies, they were still above acceptable levels (0.7) [36].

In the present study, reliability was evaluated via the internal consistency coefficient (ICC) as in many similar studies. Hoseini et al., [32] obtained an ICC of 0.94 in their study. In another study in Norway, the test-retest method was used to evaluate the reliability of a Nordic safety climate questionnaire with reapplication being conducted after 2 weeks [36]. The same 2-week period was used in the present study for the test-retest of the questionnaires.

The reliability coefficients obtained in the present study were similar to those found in other studies which can be considered as a strong point. Another strong point was that the methods used in the present study for the psychometrics of the questionnaires were all approved by statistical and occupational experts. Psychometrics was performed step by step and with a sufficient sample size [34]. Since the results of the present study were in agreement with the results obtained by other researchers, it can be said that the questionnaires had suitable reliability and validity and can be used in similar industries. The present study also confirmed the validity and reliability of the safety level questionnaire devised by Eskandari et al.the current study, we used appropriate validity and reliability which were statistically valid methods. It would be interesting that in future studies other industries with a larger sample size take into consideration.

# **ACKNOWLEDGMENTS**

We would like to thank the professors of the Faculty of Health and Safety, as well as the experts of Mapna Pars Company who helped the research team in this study.

## CONFLICT OF INTEREST

This article extracted from the master's thesis of occupational health with NO 96/9496 and the code of ethics 138/1396 approved by the Faculty of Health and Safety, Shahid Beheshti University of Medical Sciences.

## REFERENCES

- 1. Pfeiffer Y, Manser T. Development of the German version of the Hospital Survey on Patient Safety Culture: Dimensionality and psychometric properties. *Saf Sci.* 2010;48(10): 1452-1462.
- Lyu S, Hon CK, Chan AP, Wong FK, Javed AA. Relationships among safety climate, safety behavior, and safety outcomes for ethnic minority construction workers. *Int. J. Environ. Res. Public Health.* 2018 Mar;15(3):484-89.
- 3. Griffin MA, Neal A. Perceptions of safety at work: a framework for linking safety climate to safety performance, knowledge, and motivation. *J Occup Health Psychol*. 2000;5(3): 347-356.
- 4. Neal A, Griffin MA, Hart PM. The impact of organizational climate on safety climate and individual behavior. *Saf Sci.* 2000;34(1):99-109
- 5. Heydarei MH, Farshad A, Arghamei Sh. The survey of relation between safety calamite and safety behavior in metal industry workers in Arak. *Iran Occup Health*. 2007;4(3,4): 1-8.[In Persian].
- 6. Zohar D. Safety climate in industrial organizations: theoretical and applied implications. *J Appl Psychol*. 1980;65(1): 96-102.
- 7. Zohar D, Luria G. A multilevel model of safety climate: cross-level relationships between organization and group-level climates. *J Applied Psychology*. 2005;90(4):616-628.
- 8. Zohar D. Thirty years of safety climate research: Reflections and future directions. *Accident Anal Prev.* 2010;42(5): 1517-1522.
- 9. Sarsagni V. Evaluation of safety climate and its structual factor in some of iran uranium mines. *MSc thesis*, Shahid Beheshti Medical University, Tehran, Iran, 2011. [In Persian].
- 10. Jafari MJ, Sadighzadeh A, Sarsangi V, Zaeri F, Zarei E. Development and Psychometrics of Safety Climate Assessment Questionnaire. *J Saf Promo Injury Prev.* 2013; 1(3): 123-133. [In Persian].
- 11. Barkhordari A, Dehghani A, Kianfar A, Mahmoudi S, Aminifard F. Safety performance evaluation using proactive

- indicators in a selected industry. *J Occup Hygiene Eng.* 2015;1(4):49-59. [In Persian].
- 12. DeArmond S, Chen PY. Occupational safety: The role of workplace sleepiness. *Acc Anal Prev.* 2009;41(5): 976-984.
- 13. Eskandari D. Developing of an instrument to determine the safety performance considering organizational, individual and environmental factors and its verification in a pertrochemical plant. Tehran, Iran. *PhD thesis*, Shahid Beheshti University of Medical Sciences 2016. [In Persian].
- 14. Foxcroft C, Paterson H, Le Roux N, Herbst D. Psychological assessment in South Africa: A needs analysis: the test use patterns and needs of psychological assessment practitioners. 2004; Available from: www.hsrc.ac.za/en/research-data/ktreedoc/1186.
- 15. Fillenbaum GG, Smyer MA. The development, validity, and reliability of the OARS multidimensional functional assessment questionnaire. *J Gerontology*. 1981;36(4): 428-434.
- 16. Brennan RL. An essay on the history and future of reliability from the perspective of replications. *J Edu Measu*. 2001;38(4): 295-317.
- 17. Standards for educational and psychological testing: Amer Educational Research Assn. 1999. https://www.aera.net.
- 18. De Wet C, Spence W, Mash R, Johnson P, Bowie P. The development and psychometric evaluation of a safety climate measure for primary care. *Qua Saf Health Care*. 2010:19(6): 578-584.
- 19. Kaya S, Barsbay S, Karabulut E. The Turkish version of the safety attitudes questionnaire: psychometric properties and baseline data. *BMJ Qua Saf.* 2010;19(6): 572-527.
- Hoffmann B, Domanska OM, Albay Z, Mueller V, Guethlin C, Thomas EJ, Gerlach FM. The Frankfurt patient safety climate questionnaire for general practices (FraSiK): analysis of psychometric properties. *BMJ Qua Saf.* 2011;20(9): 797-805.
- 21. Jafari MJ, Eskandari D, Valipour F, Mehrabi Y, Charkhand H, Mirghotbi M. Development and validation of a new safety climate scale

- for petrochemical industries. *Work.* 2017;58(3): 309-317.
- 22. Guldenmund FW. The use of questionnaires in safety culture research—an evaluation. *Saf Sci*. 2007;45(6):723-743.
- 23. Guldenmund FW. The nature of safety culture: a review of theory and research. Safety science. 2000;34(1):215-57.
- 24. Mohammadbeigi A, Mohammadsalehi N, Aligol M. Validity and reliability of the instruments and types of measurments in health applied researches. Journal of rafsanjan university of medical sciences. 2015;13(12):1153-70. [In Persian].
- 25. Juniper EF, Guyatt GH, Streiner DL, King DR. Clinical impact versus factor analysis for quality of life questionnaire construction. Journal of clinical epidemiology. 1997;50(3):233-8.
- 26. Polit DF, Beck CT. The content validity index: are you sure you know what's being reported? Critique and recommendations. Research in nursing & health. 2006;29(5):489-97.
- 27. Delshad MH, Hidarnia A, Niknam S. Psychometric measure continuous variables preventive behaviors of hepatitis B virus infection in health care workers. Journal of Mazandaran University of Medical Sciences. 2014;23(109):71-82. [In Persian].
- 28. Sigari N, Ghafori B. Reliability of Persian Version of COPD Assessment Test and its correlation with disease severity. SJKU. 2013; 18 (4):59-65. [In Persian].
- 29. Mohammadfam I, Saraji GN, Kianfar A, Mahmoudi S. Developing the health, safety and environment excellence instrument. Iranian journal of environmental health science & engineering. 2013;10(1):7.
- 30. Asgharizadeh E, Ghasemi AR, Behrooz MS. Accident assessment based on controlled indicators of safety performance by EVAMIX. Crisis Management. 2014;1(3):57-63.
- 31. Janicak CA. Safety metrics: Tools and techniques for measuring safety performance: Government Institutes; 2009.
- 32. Hosseini M, Yaghmaei F, Jabbari M. Correlation between population characteristics and safety attitude to work of women workers in food factories. Journal of

- Health Promotion Management. 2012;1(3):64-72. [In Persian].
- 33. Hassanzadeh Rangi N, Allahyari T, Khosravi Y, Zaeri F, Saremi M. Development of an Occupational Cognitive Failure Questionnaire (OCFQ): evaluation validity and reliability. Iran Occupational Health. 2012;9(1):29-40. [In Persian].
- 34. Yaghmaei F. Measuring behavior in research by valid and reliable instruments. Tehran: Shaheed Beheshti University of Medical Sciences and Health Services. 2007;58. [In Persian].
- 35. Lu C-S, Tsai C-L. The effects of safety climate on vessel accidents in the container shipping context. Accident Analysis & Prevention. 2008;40(2):594-601.
- 36. Osterlind S, Tabachnick B, Fidell L. SPSS for window workbook to acompany: using multivariate statistics.--4th. Tabachnick and Fidell Allyn and Bacon. 2001.