

Journal of **Nutrition and Food Security**

Shahid Sadoughi University of Medical Sciences School of Public Health Department of Nutrition Nutrition & Food Security Research Center



eISSN: 2476-7425 pISSN: 2476-7417 JNFS 2020; 5(4): 335-344. Website: jnfs.ssu.ac.ir

The Effect of Replacing Sodium Nitrite with Monascus Purpureus Pigment in German Sausage

Leila Nateghi; PhD *1, Alireza Maleki Kahaki; MSc 1 & Fatemeh Zarei PhD 2

ARTICLE INFO

ORIGINAL ARTICLE

Article history:

Received: 26 Feb 2020 Revised: 21 Jun 2020 Accepted: 26 May 2020

*Corresponding author:

leylanateghi@iauvaramin.ac.ir Department of Food Science and Technology, School of Agriculture, Varamin-Pishva Branch, Islamic Azad University, Varamin, Iran.

Postal code: 33817-74895 **Tel:** +98 2136224042

ABSTRACT

Background: Many common cancers, such as prostate, breast, and colon, are caused by harmful substances and compounds contained in processed foods, including nitrite-treated meats. The aim of this study was to investigate the possibility of replacing sodium nitrite with Monascus purpureus pigment in sausage and to assess its antimicrobial, antioxidant, color, and sensory properties. Methods: The antioxidant properties (Thiobarbiturics), microbiology tests, color $(L^*, a^*, and b^*)$, and their sensory evaluation were measured 30 days after production (storage in a refrigerator condition) and compared with the control sample (without Monascus purpureus pigment and with 100% nitrite). The data were analyzed using Duncan's one-way analysis of variance at 95% confidence level through Minitab 16 software. **Results:** Replacement of *Monascus purpureus* pigment with nitrite had no significant effect on the sensory properties of treatments and caused a slight increase in the thiobarbituric index during the storage period, which was not significantly different with the control sample before its replacement up to 60%. The microbial load was increased during the storage in all treatments. The microbial load of samples in which nitrite was replaced with 0%, 40%, and 60% Monascus purpureus pigment was within the acceptable range of standard after 30 days of storage. L* index was decreased, but a^* and b^* indices were increased by replacing *Monascus purpureus* pigment with nitrite. Conclusion: The sample containing 60% Monascus purpureus pigment was selected as a superior treatment because the antioxidant properties, microbial load, and sensory properties had no significant difference with the control sample.

Keywords: Sodium nitrite; Sausage; Monascus purpureus pigment

Introduction

Currently, meat products are one of the most consumed foods in the world. In the United States and most European countries, meat is one of the costliest foods. Meat accounts for 35% of household expenses in Denmark, France, and

Belgium; 30% in Italy, Spain, and Ireland; and 25% in the UK and the Netherlands (Jiménez-Colmenero *et al.*, 2001). Thus, production of meat products is developing rapidly in the world since they are more affordable than the ordinary fresh

This paper should be cited as: Nateghi L, Maleki Kahaki A, Zarei F. The Effect of Replacing Sodium Nitrite with Monascus Purpureus Pigment in German Sausage. Journal of Nutrition and Food Security (JNFS), 2020; 5(4): 335-344

¹Department of Food Science and Technology, School of Agriculture, Varamin-Pishva Branch, Islamic Azad University, Varamin, Iran.

² Halal Research Center, Tehran, Iran.

meat. In this regard, 40% red meat sausage is one of these products, which can partly eliminate the need for animal proteins (Hashemi and Shokraneh, 2013). Meat products contain nitrite that is a key ingredient in the processed meat products. Nitrite has different functions (NANO2) in meat products. The initial application of nitrite is to create and develop a special taste of meat products and prevents bad smells caused by oxidation of lipids (Esmaeilzadeh et al., 2012). In the next step, nitrite reacts with meat myoglobin and produces a special pink color with the production of nitrosohemochrome. Nitrite can also prevent the pathogenic growth bacteria, especially clostridium species. Despite the benefits mentioned above, high nitrite levels in meat products are harmful to health. Furthermore, Nitro acid may be produced as a result of nitro oxide hydration by sodium nitrite reduction and turn to N-nitroso compounds especially nitrosamines in reaction with type 2 amines and amino acids in the muscle. These compounds are remarkable for their carcinogenicity. Such negative potential effects increase the tendency to replace and reduce the contribution of nitrite to meat products (Toldrá et al., 2009). Based on the standard limit for meat products, the limit for nitrites should not exceed 500 ppm for meat products (60%) (Al-Shuibi and Al-Abdullah, 2002). Although reduction of nitrite meat emulsions is desirable aforementioned negative effects, it promotes the lipid oxidation reaction. The compounds produced by the oxidation reaction are capable of reacting with oxygen at high speed. The reaction speed can be delayed by adding antioxidants. Types of synthetic antioxidants, such as Tertiary butyl hydroquinone, Butyl hydroxyl anisole, and Butyl hydroxyl toluene are used in the food industry to prevent lipid oxidation, but their use in the industry is limited by the potential for health and toxicity (Domínguez et al., 2019). There is an increasing demand in consumers to use natural additives as a substitute and preservative factor in foods during the recent years due to their safety in comparison to synthetic additives. Some of these compounds are extracted from plants or some of the pigments,

particularly in some microbial, animal or plant pigments known as safe compounds (Stchigel et al., 2004). From the production point of view, microbial pigments are economical inexpensive and their extraction is simple. Moreover, if an appropriate strain is selected for extraction, the microbial pigments can have a high vield. In terms of raw materials, no shortage was observed in the production of microbial pigments. Moreover, seasonal changes do not have any impact on their production process. Regarding safety and health, microbial pigments do not pose a risk on the human. Some microbial pigments can be useful since they can have antioxidant, anticancer. antimicrobial, and anti-inflammatory effects. They also can be vitamin precursors along with coloring the food. Microbial pigments can be extracted from bacteria, molds, yeasts, as well as seaweed and sea molds (Nazemi et al., 2011). Microbial pigments are used in the food industry for processing all kinds of foods. One of these important pigments is Anka's mold pigment called Monascus, which is a red intracellular pigment. Application of this fungus has long been used in eastern countries to produce color (Erdoğrul and Azirak, 2004). The meaning of the term in ancient Chinese is Monascus purpureus, i.e., red yeast rice. The red pigment is important in industry and especially in the meat industry, because it can replace the illegal artificial colors (Akihisa et 2005). Many researches indicated that Monascus pigments exhibit biological activities, like anticancer, antihyperlipidemic, and antiinflammatory activities (Hong et al., 2008). According to (Wójciak et al., 2019), intake of 200 ppm of Khuzestani sativa in the 60% meat Frankfurter sausage formulation has a favorable effect on the prevention of lipid oxidation, similar to that of 500 ppm sodium nitrite. Considering the disadvantages of nitrate and the advantages of Monascus purpureus Pigment, the overall aim of this study was to investigate the possibility of replacing sodium nitrite with Monascus purpureus pigment in 40% meat German sausage and to assess its antimicrobial, antioxidant, color, and sensory properties.

Materials and Methods

The *Monascus purpureus purpureus* CMU001 pigment was prepared from the mycology group of Isfahan University of Medical Sciences. Calf meat was purchased from Brazil. The starch was prepared from Fara-Daneh Inc. (Shiraz, Iran). The spices, sugar, salt, and wheat flour were purchased from Golestan company, Iran. Sodium nitrite was purchased from shanghai chemex group ltd, China. Phosphate and ascorbic acid were purchased from Sigma-Aldrich (U.S.A). All chemicals and microbials materials needed to perform tests were bought from Merck Company, Germany.

Sample preparation: The Monascus purpureus pigment was prepared by alkali method using the Haghparast method (Sharmila et al., 2013). By this method, the Monuscus pigment was extracted from the powdered pericarp by shaking in a 0.13 molar solution of potassium hydroxide. Later, the filtering was done to remove impurities, pigments were precipitated with hydrochloric acid, and the solution was filtered and dried. To remove bad odors, dried sediments were washed with petroleum ether. At the end, pigments were mixed with alkali and dissolved in water.

The treatments were prepared according to the usual method of producing 40% meat sausage in Pardis factory by replacing 0, 20, 40, 60, 80, and 100% nitrite with Monascus purpureus pigment. The frozen meat was ground. The ground meat entered the Laska cutter. In the next step, ice was added to the cutter with Monascus purpureus pigment, nitrite, spices, salt, and phosphate. The cauterization process continued for 2 to 3 minutes. Later, the oil was added and after several rounds (3 minutes) of cauterization, filler materials (wheat flour and starch) and other additives (sugar and ascorbic acid) were added and the process was completed for 4 to 5 minutes until a fully emulsified paste was created with a temperature of 4 to 5 degrees celsius. The dough was entered to the Wolfkin filler and filled with 24 caliber polyamide coatings. The product was transferred to the baking room for thermal processing. baking, carried out at 80 °C for a period of 45

minutes, the samples' temperature were reduced by cold water showers and the samples were kept in a refrigerator at 4°C for 1, 10, 20, and 30 days for analysis (Hashemi and Shokraneh, 2013).

Thiobarbituric acid (TBA): It was measured according to a previous study (Ulu, 2004). The total counting of microorganisms was carried out according (Sharifi-Yazdi et al., 2016) using the Plate Count Agar (PCA) culture medium. The mold and yeast were measured according to (Maktabi et al., 2016) using Dichloran Rose Bengal Chloramphenicol (DRBC) medium. Staphylococcus aureus was measured according to (Javadi and Safarmashaei, 2011). To this end, three factors of a^* , b^* , and L^* were measured by color measurement model CR-400 Minolta, Japan (Yam and Papadakis, 2004). The sensory properties of the samples were evaluated based on the 5-point hedonic method and using 10 trained evaluators to assess overall acceptability of the samples (Yam and Papadakis, 2004).

Data analysis: The results of the tests were evaluated in three replications. To compare the mean of data, Duncan's one-way analysis of variance was used at 95% confidence level by Minitab 16 software as well as Excel software to plot the graphs.

Results

Analyzing antioxidant properties of the produced sausage samples: According to Table 1, no significant difference was found between the amount of thiobarbituric acid in all treatments on the first day of storage ($P \le 0.05$). The amount of thiobarbituric acid during the storage period was increased in all treatments. In other words, the highest amount of thiobarbituric acid (2.68 mg malondialdehyde per kg) after 30 days of storage belonged to the treatment containing 100% Monascus purpureus pigment. However, the lowest amount of thiobarbituric acid (2 mg malonaldehyde per kg) belonged to the treatment containing 100% nitrite (control), which had a significant difference with each other. Thiobarbituric acid content was increased in all after increasing the content treatments

Monascus purpureus pigment and decreasing nitrite content, but this trend was not significant by replacing 60% nitrite with Monascus purpureus pigment ($P \le 0.05$).

The microbial properties of samples of sausages produced: According to Figure 1, the total count of bacteria, staphylococcus aureus, molds, yeasts, and coliforms had an increasing trend in all treatments during the storage period. So, the lowest total count of bacteria, staphylococcus aureus, molds and yeasts, as well as coliforms were observed among treatments in samples containing 100% sodium nitrite.

Evaluating the color properties of produced sausages L* index: The results of Figure 2 indicate the effect of different concentrations of Monascus purpureus pigments on the mean of L^* index. According to the findings, application of Monascus purpureus pigment instead of nitrite used in sausage formulation and an increase in its concentration caused a slight decrease in L^* index compared to the control sample. However, this reduction was not statistically significant up to 60% replacement concentration of Monascus purpureus pigment instead of nitrite. A significant difference was observed between the levels of L^* between the control sample and treatments containing 80% and 100% Monascus purpureus pigments.

Figures 3 illustrates the effects of using different amounts of *Monascus purpureus* pigment instead of nitrite on changes in a^* index (red color) and b^* index (yellow color) in the formulation of

German sausages. The results showed that by increasing the concentration of Monascus purpureus pigment instead of nitrite in the formulation of German sausages, the a^* and b^* index increased significantly. In other words, the highest rates of a^* and b^* indices were observed in the sample containing 100% Monascus purpureus pigment, which had a significant difference with the control sample (100% nitrite). According to the results, a* index had a slight increase during the storage period in all treatments, which was not statistically significant. The b^* index had a slight decrease during the storage period in all treatments, which was not statistically significant.

Sensory evaluation (Overall acceptance): Figure 4 represents results of the overall acceptance of sausage samples containing different concentrations of Monascus purpureus pigment instead of nitrite. The overall acceptance score of sausage samples containing different concentrations of Monascus purpureus pigment was slightly higher than the control sample, which was not statistically significant $(P \le 0.05)$. Therefore, no significant difference was observed between the overall acceptance score of samples containing different concentrations of Monascus purpureus pigment and the control sample. The results indicated that the overall acceptance score of the treatments showed a slight increase or decrease during the storage period, in which these changes were not statistically significant (P > 0.05)compared to the first day of production.

 $\textbf{Table 1.} \ Comparison \ of \ mean \ (\pm SD) \ of \ Thiobarbituric \ acid \ (mg \ MDA/Kg) \ of \ treatment \ groups$

Treatments	Day 1	Day 10	Day 20	Day 30
100% Nitrite	$0.58 \pm 0.04^{\mathrm{aD}}$	0.90 ± 0.08^{aC}	1.38 ± 0.09^{aB}	2.00 ± 0.13^{aA}
20% Monascus purpureus + 80% Nitrite	0.57 ± 0.07^{aD}	0.90 ± 0.05^{aC}	1.39 ± 0.04^{aB}	2.05 ± 0.10^{aA}
40% Monascus purpureus + 60% Nitrite	0.59 ± 0.05^{aD}	0.94 ± 0.06^{aC}	1.42 ± 0.05^{aB}	2.08 ± 0.12^{aA}
60% Monascus purpureus + 40% Nitrite	0.58 ± 0.03^{aD}	0.97 ± 0.07^{aC}	1.46 ± 0.08^{aB}	2.15 ± 0.16^{aA}
80% Monascus purpureus + 20% Nitrite	0.61 ± 0.04^{aD}	1.16 ± 0.04^{bC}	1.59 ± 0.06^{bB}	2.32 ± 0.08^{bA}
100% Monascus purpureus	0.63 ± 0.05^{aD}	1.34 ± 0.09^{cC}	1.72 ± 0.03^{cB}	2.68 ± 0.17^{cA}

Small letters indicate a significant difference in each column and capital letters indicate a significant difference in each row.

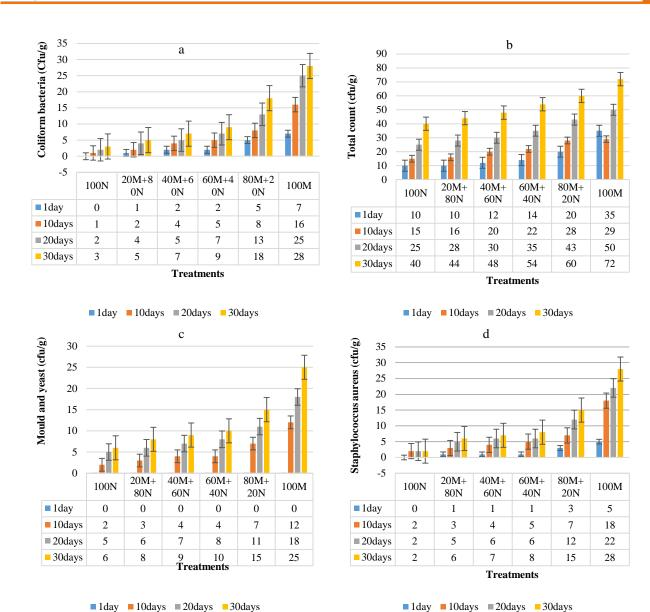


Figure 1. The results of microbial changes: a) coliform bacteria, b) total count c) mold and yeast d) *staphylococcus aureus* of German sausage with different levels of *Monascus purpureus pigment* and Nitrite during storage time

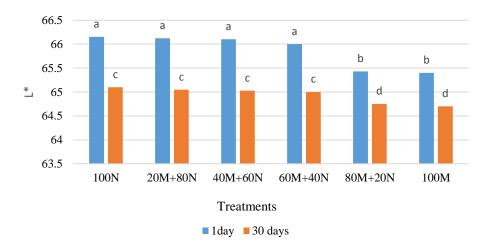


Figure 2. The results of the changes of L* in German sausage with different levels of *Monascus purpureus* pigment and Nitrite during storage time

a* and b* index

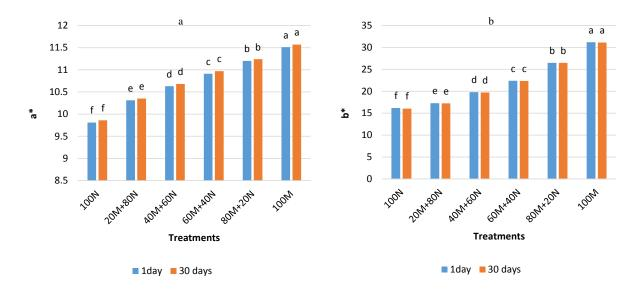


Figure 3. Average comparison under different levels of *Monascus* purpureus pigment on the average a* and b*

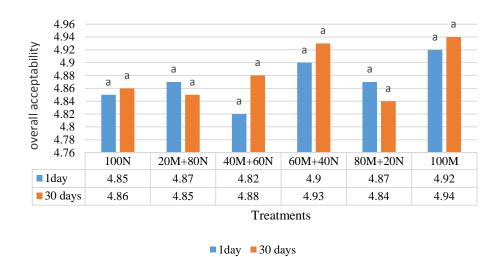


Figure 4. Average comparison different levels of *Monascus purpureus* pigment on the average of overall acceptability

Discussion

Replacement of nitrite up to 60% with *Monascus purpureus* pigment showed that the antioxidant properties were similar to the control sample. The presence of phenolic compounds in *Monascus purpureus* pigment could prevent the oxidative degradation of the treatments to some extent (Vatandoost *et al.*, 2012). (Maleki *et al.*, 2017) used celery extract as a substitute for nitrite in the formulation of chicken cocktail sausage and reported that the amount of thiobarbituric acid was increased by increasing the extract concentration and decreasing the nitrite level, which was attributed to the low content of phenolic compounds in the celery.

Jayawardana examined the effect of Adzuki bean extract on the cooked pork sausage and reported that the thiobarbituric acid index reduced significantly by increasing the amount of extract in the sausages from 0% to 0.3. (Jayawardana *et al.*, 2015) Qi reported that the thiobarbituric levels decreased with increasing the concentration of cedar seed shell extract in the sausage (Qi and Zhou, 2013).

Monascus purpureus is a plant with many nutritional and medicinal properties and has a very pleasant scent. The compounds in this plant and their properties were investigated in various studies with confirmed presence of antimicrobial compounds, such as phthalides (Vatandoost *et al.*, 2012). The highest amount of *coliforms* was observed after 30 days of storage in treatments containing 100% *Monascus purpureus* pigments. According to the National Iranian Standard (No. 2303) the maximum allowed coliforms in sausages should be less than 10 cfu. Therefore, the treatments' total amount of coliforms in which sodium nitrite was replaced with 0, 20, 40, and 60% *Monascus purpureus* pigments was within the acceptable standard range.

The highest total count was observed after 30 days of storage in treatments containing 100% *Monascus purpureus* pigments. According to National Iranian Standard (No. 2303), the maximum total number of microorganisms in sausages should be less than 10⁵ cfu. Therefore, the total count of all treatments tested was within the acceptable standard range.

The highest amount of mold and yeast was observed after 30 days of storage in treatments containing 100% *Monascus purpureus* pigments. According to National Iranian Standard (No. 2303), the maximum mold and yeast in sausages should be less than 100 per gram. So, the amount of mold and yeast of all treatments was within the acceptable standard range.

The highest *staphylococcus aureus* was observed after 30 days of storage in treatments

containing 100% *Monascus purpureus* pigments. According to the National Iranian Standard (No. 2303), the maximum permitted coagulase-positive staphylococcus aureus in sausages should be less than 10 cfu. As a result, the amount of coagulase-positive *staphylococcus aureus* was within the acceptable standard range in treatments that sodium nitrite was replaced with 0, 20, 40, and 60% *Monascus purpureus* pigments.

The results of this study indicated that the antimicrobial properties of *Monascus purpureus* up to 100% replacement with nitrite could prevent the total growth of bacteria, *clostridium perfringens*, molds, and yeasts. Furthermore, their replacement up to 60% with nitrite could prevent the growth of *staphylococcus* aureus and coliforms. The antimicrobial properties of *Monascus purpureus* pigment could be attributed to the presence of antimicrobial compounds, such as the compounds in the phthalides group, especially ligustilide and flavonoids (Sagoo *et al.*, 2002).

No evidence showed the effect of natural preservative *Monascus purpureus* on the changes in microbial load of the studied cooked meat sausages. However, in many articles conducted on other meat products, especially variety of raw and fermented meat products, this effect was confirmed. In addition, the superior ability of chitosan in preventing the growth of bacterial, was proved in particular gram-positive bacteria (Darmadji and Izumimoto, 1994).

Maleki reported that the celery extract had an optimal antimicrobial effect and could replace up to 60% of the sodium nitrite used in meat cocktail sausages (Maleki *et al.*, 2017).

Based on the findings, replacement of nitrites with *Monascus purpureus* pigment resulted in a more than 60% reduction in L^* index. Some study reported that increasing the amount of beetroot powder in beef sausages decreased the L^* index (El-Gharably and Ashoush, 2011). On the other hand, Kim reported that increase of the wheat fiber dyed with pigments extracted from sunflower decreased L^* index (Kim *et al.*, 2015). The findings showed that the storage time had a significant effect on the decrease of L^* index in all

treatments. Maleki *et al.* observed that adding celery extract to chicken cocktail sausages decreased L* index significantly during the storage period (Maleki *et al.*, 2017).

It was reported that using olive leaf extract instead of nitrite in the formulation of meat mortadella, had more transparency than the control sample (containing nitrite). Furthermore, the degree of transparency in all samples decreased over time (Al Marazzeq *et al.*, 2015).

In this regard, increasing the concentration of *Monascus purpureus* pigment instead of nitrite in the formulation of German sausages increased the a^* and b^* indices significantly. In another study, cochineal and paprika natural dyes were used in Frankfurter sausages. Researchers reported that it is possible to produce Frankfurter sausages with a color similar to the control sample, without or with a low level of nitrite (Hoseinpoor *et al.*, 2013).

The results indicated that using Monascus purpureus pigment instead of nitrite in the formulation of German sausages did not have any significant effect on the overall acceptability. Qi and Zhou added different concentrations of Adzuki bean to pork sausages and reported that using different concentrations of Adzuki beans did not have any significant effect on the sensory properties of tested treatments, including smell (Qi and Zhou, 2013). De Almeida et al. reported no significant difference in the sensory properties of bologna sausage containing 0.5, 0.75, and 1% iabuticaba peel extract during 35 days of storage in terms of smell, taste, and texture compared to the control sample (de Almeida et al., 2015). Seong reported that adding propolis extract to sausages had no negative effect on the sensory analysis of sausages. Moreover, the other studies showed that sausagesnwith 2 and 3% Monascus pigments had an off-flavor taste that ended in their crucially lower over-all acceptability ratings (Seong et al., 2017).

Conclusion

In this research, *Monascus purpureus* pigment was added to the formulation of German sausage of 40% red meat instead of nitrite at levels of 20,

40, 60, 80, and 100%. Replacement of Monascus purpureus pigment with nitrite caused a slight increase in the thiobarbituric index during the storage period, which did not have a significant difference with the control sample up to 60% of replacement. The microbial load of all treatments was increased during the storage period. By replacement of *Monascus purpureus* pigment with nitrite, the transparency of all treatments (L*) reduced and the red (a*) and yellow (b*) colors increased. The findings showed that samples containing 60% Monascus purpureus pigment had no significant difference with the control samples in terms of antioxidant properties, microbial load, and sensory properties. Therefore, the amount of nitrite used in sausage with 40% meat can be reduced using Monascus purpureus pigment instead of nitrite up to 60% without having undesirable effects on its qualitative and sensory properties.

Conflict of interest

There was no conflict of interest in this study.

Acknowledgment

We appreciate Ali Asghar Fakhari, as the manager of Pardis Sousis-e Qom Meat Products Company for financial support of the current study.

Authors' Contribution

Nateghi L designed the study and guided the composition and analyses; Maleki Kahaki A conducted the experimental research and data analysis. Zarei F prepared the manuscript's first draft. Authors reviewed the paper and confirmed it.

References

- Akihisa T, et al. 2005. Anti- tumor- initiating effects of monascin, an azaphilonoid pigment from the extract of Monascus pilosus fermented rice (red- mold rice). Chemistry & Biodiversity. 2 **(10)**: 1305-1309.
- Al-Shuibi A & Al-Abdullah B 2002. Substitution of nitrite by sorbate and the effect on properties of mortadella. Meat Science. 62 (4): 473-478.
- Al Marazzeg K, Haddadin M, Al Abdullah B & **Angor M** 2015. Effect of nitrite substitution with olive leaves extract on color and sensory

- properties of beef mortadella. Journal of Agricultural Science. 7 (12): 120.
- Azizkhani M & Tooryan F 2017. Chemical and microbial quality of Iranian commercial pasteurized milk samples at their expiration date. Journal of Food Quality and Hazards Control. 4 **(2)**: 53-57.
- Darmadji P & Izumimoto M 1994. Effect of chitosan in meat preservation. Meat Science. 38 **(2)**: 243-254.
- de Almeida PL, et al. 2015. Effect of jabuticaba peel extract on lipid oxidation, microbial stability and sensory properties of Bologna-type sausages during refrigerated storage. Meat Science. 110: 9-14.
- **Domínguez R, et al.** 2019. A comprehensive review on lipid oxidation in meat and meat products. Antioxidants. 8 (10): 429.
- El-Gharably AM & Ashoush I 2011. Utilization impact of adding pomegranate rind powder and red beet powder as natural antioxidant on quality characteristics of beef sausage. World Journal of *Dairy & Food Sciences.* **6 (1)**: 86-97.
- Erdoğrul Ö & Azirak S 2004. Review of the studies on the red yeast rice (Monascus Turkish Electronic Journal of purpureus). Biotechnology. 2 (5): 37-49.
- Esmaeilzadeh P, Darvishi S, Assadi MM & Mirahmadi F 2012. Effect of Lactobacillus plantarum and Lactobacillus fermentum on nitrite concentration and bacterial load in fermented sausage during fermentation. World Applied Sciences Journal. 18 (4): 493-501.
- Hashemi RM & Shokraneh N 2013. The effect of carboxy methyl cellulose replacement on the chemical and textural properties of German susage. Journal of Food Thechnology and Nutrition. 10 (1): 43-50.
- Hong MY, Seeram NP, Zhang Y & Heber D 2008. Anticancer effects of Chinese red yeast rice versus monacolin K alone on colon cancer cells. Journal of Nutritional Biochemistry. 19 (7): 448-458.
- Hoseinpoor S, Eskandari MH, Mesbahi G, Shekarforoush S & Farahnaky A 2013. Study on use of cochineal and paprika as natural colors

- for producing color of nitrite-free and low-nitrite frankfurter. *Iranian Food Science and Technology Research Journal.* **9 (3)**: 243-252.
- Javadi A & Safarmashaei S 2011. Microbial profile of marketed broiler meat. *Middle-East Journal of Scientific Research.* 9 (5): 652-656.
- Jayawardana BC, Liyanage R, Lalantha N, Iddamalgoda S & Weththasinghe P 2015.

 Antioxidant and antimicrobial activity of drumstick (Moringa oleifera) leaves in herbal chicken sausages. LWT-Food Science and Technology. 64 (2): 1204-1208.
- Jiménez-Colmenero F, Carballo J & Cofrades S 2001. Healthier meat and meat products: their role as functional foods. *Meat Science*. **59** (1): 5-13.
- **Kim H-W, et al.** 2015. Wheat fiber colored with a safflower (Carthamus tinctorius L.) red pigment as a natural colorant and antioxidant in cooked sausages. *LWT-Food Science and Technology*. **64** (1): 350-355.
- Maktabi S, Fazlara A, Ghorbanpoor M, Talayol G & Siavashi M 2016. Measurement and assessment of aflatoxin B1 and its producing molds in Iranian sausages and burgers. *Journal of Kermanshah University of Medical Sciences* (Behbood). 20 (2): 74-80.
- Maleki K, Bagheri M & Nateghi L 2017. Effect of nitrite substitution with celery extract on the antioxidant, anti-bacterial, color and sensory properties of chiken cocktail susage. *Iranian Journal of Food Science and Technology*. **14 (69)**: 269-281.
- Nazemi A, Mehrabi M & Nasrollahi A 2011. Isolation and molecular identification of pigment producing microorganisms and acute toxicity of pigments. *Journal of Microbial Biotechnology*. **3** (9): 19-28.
- **Qi S & Zhou D** 2013. Lotus seed epicarp extract as potential antioxidant and anti-obesity additive in Chinese Cantonese Sausage. *Meat Science*. **93** (2): 257-262.
- Sagoo S, Board R & Roller S 2002. Chitosan inhibits growth of spoilage micro-organisms in

- chilled pork products. *Food Microbiology*. **19** (2-3): 175-182.
- **Seong P-N, et al.** 2017. Effects of additions of Monascus and Laccaic acid on the color and quality properties of nitrite-free emulsion sausage during refrigerated storage. *Korean Journal for Food Science of Animal Resources.* **37 (1)**: 10.
- Sharifi-Yazdi MK, Fard R, Pourmand MR, Rajabi Z & Dallal MMS 2016. SEA, SEB and TSST-1 Toxin Gene Prevalence in Staphylococcus aureusIsolated from Fish. *Annals of Food Processing and Preservation*. 1 (1): 1007.
- Sharmila G, Nidhi B & Muthukumaran C 2013. Sequential statistical optimization of red pigment production by Monascus purpureus (MTCC 369) using potato powder. *Industrial Crops and Products.* 44: 158-164.
- Stchigel AM, Cano JF, Abdullah SK & Guarro J 2004. New and interesting species of Monascus from soil, with a key to the known species. *Studies in Mycology*. **50**: 299-306.
- **Toldrá F, Aristoy M-C & Flores M** 2009. Relevance of nitrate and nitrite in dry-cured ham and their effects on aroma development. *Grasas y Aceites.* **60** (3): 291-296.
- **Ulu H** 2004. Evaluation of three 2-thiobarbituric acid methods for the measurement of lipid oxidation in various meats and meat products. *Meat Science.* **67 (4)**: 683-687.
- Vatandoost H, et al. 2012. Identification of chemical constituents and larvicidal activity of Kelussia odoratissima Mozaffarian essential oil against two mosquito vectors Anopheles stephensi and Culex pipiens (Diptera: Culicidae). *Experimental Parasitology.* 132 (4): 470-474.
- Wójciak KM, Stasiak DM & Kęska P 2019. The influence of different levels of sodium nitrite on the safety, oxidative stability, and color of minced roasted beef. *Sustainability*. **11 (14)**: 3795.
- Yam KL & Papadakis SE 2004. A simple digital imaging method for measuring and analyzing color of food surfaces. *Journal of Food Engineering*. **61** (1): 137-142.