# **Review Article**

# Smoking among High School Students in Iran: A Meta-Analysis Study

Mohammad Nazarianpirdosti<sup>1</sup>, Arsalan Abdi<sup>1</sup>, Alireza Abdi<sup>2\*</sup>, Uosef Ramazani<sup>1</sup>

### Abstract

**Objective:** Cigarette smoking is an important and preventable risk factor, especially for adolescents and high school students. This issue has become one of the challenges for health system. Thus, the present study aimed to investigate the prevalence of smoking among Iranian high school students.

**Method:** This systematic review and meta-analysis study was done by searching PubMed, Scopus, Web Science (WOS), Science Direct, SID, and Google Scholar using the following keywords: "student" and "smoking" from 2000 to March 2018. After initial and critical appraisal, data were entered into a checklist and analyzed by a comprehensive meta-analysis software.

**Results:** The prevalence of smoking was 7.9% by combining the results of 49 articles. Males and females had 10.6% and 4.5% smoking prevalence, respectively. The overall prevalence of smoking was higher in northern areas in Iran (22.4%). Males in the northern (22.4%) and females in western regions (5.3%) were more smokers. There was a significant relationship between the prevalence of smoking with the year of publication, sample size, and age (P < 0.001). **Conclusion:** In this study, Students' tendency to smoke was different in various regions of Iran, and had a high rate (7.9%). This figure indicates the necessity for planning some coherent educational programs for the public.

Key words: Cigarette; Iran; Meta-Analysis; Prevalence; Students; Systematic Review

- 1. Student Research Committee, Kermanshah University of Medical Sciences, Kermanshah, Iran.
- 2. Nursing and Midwifery School, Kermanshah University of Medical Sciences, Kermanshah, Iran.

# \*Corresponding Author:

Address: Nursing and Midwifery School, Kermanshah University of Medical Sciences, Kermanshah, Iran, Postal Code: 6718996317.

Tel: 98-83 38162181, Fax: 98-83 38162532, Email: Arabdi@kums.ac.ir

#### **Article Information:**

Received Date: 2020/02/08, Revised Date: 2021/01/10, Accepted Date: 2021/01/15

Smoking, one of the most important health threats, kills millions of people annually. As reported in 2016, there were more than 7 000 000 victims of tobaccorelated illnesses (1). It is estimated about 80% of deaths will be related to smoking and tobacco in 2030, and the current trend of death is continuing (2, 3). Worldwide, 1852 billion dollars are the annual cost for smoking (4), and more than 150 billion dollars are spent for health-related problems due to smoking (5). In Iran, approximately 1740 million dollars is spent on smoking each year (6), and 5.220 billion dollars is dedicated to cure tobacco side effects in the health system (6).

The prevalence of smoking among adolescents is increasing (7). The negative effects of smoking on health have fully been documented, however, adolescents and young adults perform other high-risk behaviors that accompany smoking, causing excessive risks (8, 9). Smoking is coupled with bowel disorder, chronic obstructive pulmonary disease, cardiovascular malfunction, cancer risk, and increasing in severity of respiratory illnesses (10-14). It accounts for 71%, 42%. and 10% of lung cancer, chronic respiratory diseases, and cardiovascular disease, respectively (15). Students constitute a crucial part of the population (16), thus, smoking among this group has attracted more attention from the World Health Organization (WHO) (17).

Adult smokers commonly start smoking when younger than 18 years, a critical period for preventing smoking (18). There are various findings on the prevalence and factors of smoking among Iranian students. Roohafza et al (2018) in Isfahan, Iran, showed that the prevalence of smoking was 17.5% and the common factors were depression, attitude toward smoking acceptance, and risky behaviors (19). In another study by Karimi et al (2018) in Tabriz, Iran, the prevalence of smoking among boys and girls was 22.6% and 17.2%, respectively, and age, living with parents, smoking friends and family members, risk-taking behaviors, self-harm, attitudes, and positive thinking about smoking were significant factors correlated with smoking (20). In another study by Nosrat Abadi et al (2017), the prevalence of smoking among students was 33.4%, and an inverse correlation between smoking and emotional appraisal and mindfulness was found (21).

The age of smoking is considered as one of the most important determinants of dependence on tobacco and the possibility of not-quitting smoking, which maintains the risk of unintended health outcomes. Those who start smoking during adolescence are among more heavy smokers during adulthood, thus, they have the highest mortality rate due to smoking. Therefore, the best time to take the necessary measures and implement preventive strategies for smoking is in adolescence period and even before that.

With regard to increasing the prevalence of cigarette smoking among high school students (19-21), as the significant portion of the population, it is suggested that the rate of cigarette smoking be taken into account. Because of the diversity of the studies in Iran, this study was conducted to determine the prevalence of smoking among Iranian high school students.

#### **Materials and Methods**

In this systematic review and meta-analysis, the prevalence of smoking in high school students of Iran was investigated. The research question was designed based on the PEO, which is as follows: What is the prevalence of smoking among Iranian students?

## Search Strategy

In this study, the articles published from 1998 to March 2018 were investigated. Two researchers (M.N, Ar.A independently searched PubMed, Scopus, Web of Science (WOS), Science Direct, SID, and Google Scholar using the keywords of "cigarette", "tobacco", "students" and "Iran" (both in English and Persian). The search strategy was (((cigarette smoking [Title Abstract]) OR tobacco [Title Abstract]) AND student [Title Abstract]) AND Iran [Affiliation])) Inclusion criteria were descriptive, descriptive-analytical, experimental and modeling studies, and availability of full-text. Case studies, duplicate studies, simple review studies, and unclear method papers were excluded.

# Paper Selection and Data Extraction

During the initial evaluation, the title and abstract of the studies were independently assessed by 2 researchers (M.N., A.R.A.), and those that met the inclusion criteria were critically evaluated. If there was any discrepancy, the paper referred to the third researcher (A.A.). The data were entered into a researcher-made checklist, which included (1) study title, (2) first author name, (3) year of publication, (4) date of review, (5) sample size, (7) research tools (8), cigarette prevalence rate (8), and mean age of the sample (SD).

Quality of articles was checked based on the items of STROBE checklist, which is a 22-items checklist that evaluates how the title, summary, methods, results, discussion, and source of study funding are provided. Studies with a score of less than 16 are considered undesirable. If the score is 16 out of 22 points, it is considered to have a good quality (22).

#### Statistical Analysis

Since the main indicator in this study was prevalence, its variance was calculated through binomial distribution with 95% confidence level. The weighted mean was used to combine the prevalence of different studies. Each study was weighted according to its variance. Given the great differences in prevalence rates across studies (heterogeneity of studies) and the significance of the heterogeneity index, the random effects model was used in the meta-analysis. To analyze data, the comprehensive meta-analysis software (CMA) was used.

#### **Results**

In this study, 548 articles were identified. After excluding the duplicates, 240 articles underwent initial evaluation. Of them, 69 were critically appraised, and eventually 49 papers were eligible for data extraction and analysis (Figure 1). A total of 19 studies whose full-text were not available, or whose full text did not mention smoking were excluded.

The results of the Eager test showed that publication bias of the studies was significant ( $P=0.002;\ Z=2.825$ ). This value is also visible in the funnel plot (Figure 2). Most studies were of medium to high quality. According to the STROBE checklist, 38 of these studies were desirable and 11 were undesirable. The quality of the selected articles is presented in Table 1.

The mean and standard deviation of age was  $15.00 \pm 1.00$  years. The overall sample size was 179 697, with lowest and highest related to Alaeikharayem et al (2010) (23) with 112 people, and Kelishadi et al (2013) (24) study with 13 846 individuals.

According to the random model and statisticsI<sup>2</sup>, the overall prevalence of smoking was 7.9% (Q=10270.84,

I^2=99.026) (0.068-0.093: 95% confidence interval) (Figure 3), and in males and females was 10.6% (Q=2738.25, I^2=98.466) (0.148-0.155: 95% confidence interval) and 4.5% (Q=1063.54, I^2=98.379) (0.088-0.095: 95% confidence interval), respectively (P < 0.000). The lowest and highest prevalence was found in Mojahed et al (2003) (25), with 4% and Pirdehghan et al (2014) (26), with 38.2%.

The highest and lowest overall smoking prevalence was related to Gilan (28.2%) and Zahedan (1.6%). These rates belonged to males were taken in Yazd (35.2%) and south Khorasan (3.9%), and smoking in females were respectively more prominen in Karaj and Sistan and Baluchestan provinces (Figure 4).

The results of the meta-regression test indicated with increasing mean age (Q = 9364.58; P < 0.001), and year of study (Q = 10270.84; P < 0.001), the prevalence of cigarette smoking was increased, however, this rate reduced with increasing the sample size (Q = 10270.84; P < 0.001).

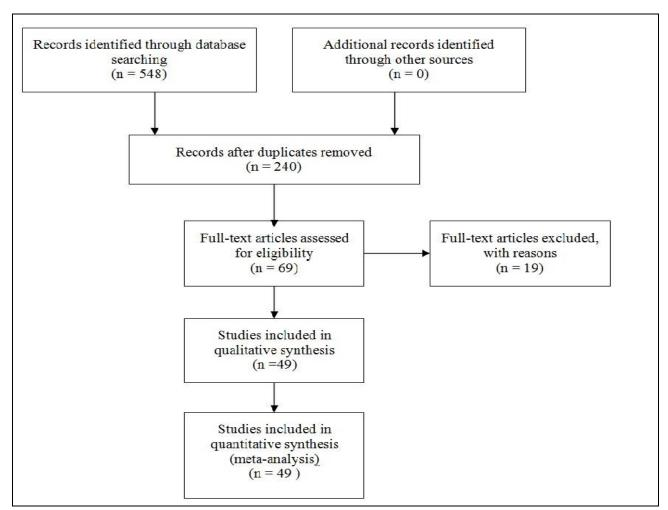


Figure 1. Flow Chart of Preferred Reporting Items for Systematic Reviews and Meta-Analyses (PRISMA) and Number of Studies

Table 1. The Characteristics of the Articles Entered into the Meta-Analysis

	Study name	Publication Years	Location of study	The mean age	S	sample size			prevalence		
					total	male	female	total	male	female	scope quality
1	Ahmadi (44)	2000	Shiraz	16	397	197	200	8.3	15.2	1.5	desirable
2	Ahmadi (45)	2001	Shiraz	13.6	470	470		17.5	175		desirable
3	Alaeikharayem (46)	2010	Karaj	16.50	477	143	112	24.8	31.2	19.2	desirable
4	Alizadeh-Charandabi (46)	2014	Kurdistan	16.00	1524	762	762	9.5	13.1	6.4	desirable
5	Anbarlouei (47)	2017	Tabriz	15.49	1321	584	798	3.5	6.9	0.07	desirable
6	Ataeiasl (9)	2017	Tabriz	15.50	1131	565	566	5.9	10.6		desirable
7	Ayatollahi (48)	2002	Shiraz	16	1132	1132		2.5	2.5		desirable
8	bidel (49)	2013	llam	16.20	1000	1000		10.1	10.1		desirable
9	Chaman (15)	2011	Shahroud	16.50	450	450		7.1	7.1		desirable
10	Farshidi (50)	2016	BandarAbbas	16.40	422	422		15.2	15.2		undesirable
11	Gavidel (51)	2008	Nazarabad	17.30	400	400		2.3	2.3		desirable
12	Habibi (52)	2011	Tehran	17.50	4591	2093	2498	8.4	12.1	5.3	desirable
13	Habibi (53)	2011	Tehran	16.30	698			33.5			desirable
14	Heydari (54)	2003	Tehran	16.70	1095	712	383	5	6	2	desirable
15	Heydari (55)	2002	Tehran		1095	712	383	29	31	26	desirable
16	Jamshidi (56)	2016	Ahwaz	16.50	810	400	410	5.4	8.5	3.6	undesirable
17	Karimi (57)	2014	Shiraz	16.11	900	900		19.7	19.7	-	desirable
18	Karimi (20)	2018	Tabriz	15.70	4907	2115	2792	28.7	22.6	17.2	undesirable
19	Karimy (58)	2012	Tehran	16.50	365	365		15.1	15.1		desirable
20	Kelishadi (59)	2004	All acountry	12.10	11966	5928	6038	14.3	18.5	10.1	undesirable
21	Kelishadi (24)	2013	All acountry	12.50	13486	6848	6640	2.6	3.5	1.7	desirable
22	Khajehdaluee (60)	2011	Sarakhs	16.50	943	63	312	1.9	24	13.8	desirable
23	Meysamie (61)	2014	Tehran	16.00	2877	1556	1321	4.4	7	1.4	undesirable
24	Moeini (62)	2010	Hamedan	15.70	1161	587	574	10.2	13.4	6.8	desirable
25	Moghimbeigi (63)	2000	Northwest	17.00	1745	809	936	10.2	12.3	4.9	desirable

26	Mohammadi (64)	2013	Babsler	15.30	450	450		17.2	17.2		undesirable
27	Mohammadi (65)	2015	Kurdistan	13.20	470	470		4.7	4.7		desirable
28	Mohammadpooras (66)	2010	Tabriz	15.70	4903			4.8			undesirable
29	Mohammadpoorasl (67)	2011	Tabriz	15.70	5197			7.1			undesirable
30	Mohtashem amiri (68)	2003	Gilan		1400	1400		28.2	28.2		desirable
31	Mojahed (69)	2003	Zahedan	15.90	500	200	259	1.2	2.3	0.4	undesirable
32	Namakin (70)	2005	Birjand	16.30	1233			3.9	3.9		desirable
33	Nazarzadeh (71)	2011	Zanjan	17.20	1100	112		23.4	23.4		undesirable
34	Nazarzadeh (72)	2013	Zanjan	17.20	1064	762		10.8	10.8		desirable
35	Nosratabadi (21)	2017	Isfahan	16.08	350	698		34.4	34.4		desirable
36	Pasharavesh (73)	2004	Kermanshah	16.36	3150	566	3150	15		15	desirable
37	Pirdehghan (26)	2014	Yazd	17.6	730	464	266	31.1	38.2	18.8	desirable
38	Pirdehghan (74)	2012	Yazd	16.2	450	273	187	23.5	31.8	12.8	desirable
39	Poureslami (75)	2000	Tehran	14	5934		3028	2.4	3.8	1	desirable
40	Rahmanian (76)	2007	Jahrom		1145			10.1			desirable
41	Rakhshani (77)	2010	Zahedan	15.90	380			2.1	2.1		desirable
42	Ramezankhani (78)	2008	Tehran	14.70	4532	2498	2162	1.9	2.7	1	desirable
43	Ramezankhani (79)	2008	Tehran	14.69	4533			25.5			desirable
44	Rezaei (80)	2014	Jahrom	15.70	630	383	615	2.7	3.8	1,9	desirable
45	Roohafza (81)	2015	Isfahan	15.30	5408	381	2704	11.6	20	0.4	desirable
46	Roohafza (19)	2018	Isfahan		5500	410	2250	17.5	8.6	2.6	desirable
47	Sarraf-Zadegan (82)	2004	Isfahan		836		404	2.5	2.7	2.2	undesirable
48	Javadzade (83)	2011	Isfahan	17.20	382	2792	382	7.2		7.2	desirable
49	Ziaaddini (84)	2002	Kerman		860		514	9.7	10.1	9.7	desirable

Nazarianpirdosti, Abdi, Abdi, et al.

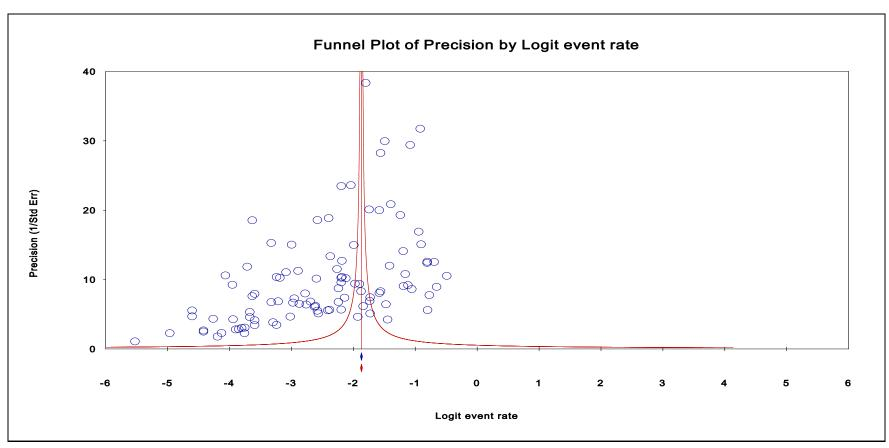


Figure 2.The Funnel Plot for Bias of Published Articles

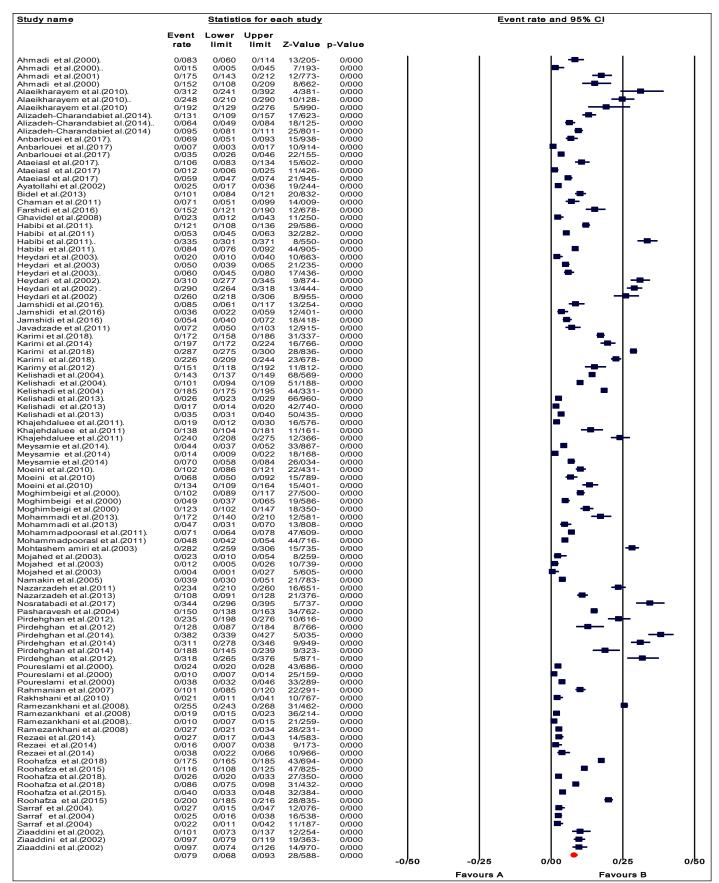


Figure 3.The Overall Prevalence of Smoking of High School Students in Iran

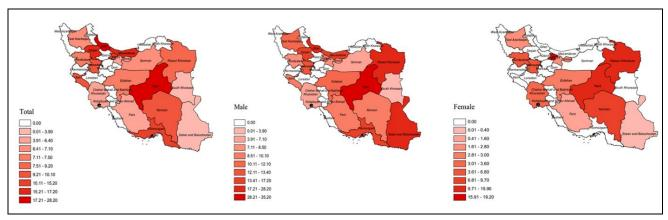


Figure 4. The Overall Male and Female Prevalence of Smoking of High School Students in Different Cities of Iran

#### Discussion

This study is the third meta-analysis and systematic review of the prevalence of cigarette smoking on Iranian students after Rahimi Moaghar et al (2012) (27) and Ismaili et al (2007) (28) studies. We conducted this study because of the large number of new studies.

In this study, the prevalence of smoking among Iranian high school students was 7.9%. This rate was 21% and 15.7% in Rahimi Moaghar et al (2012) and Ismaili et al (2007), respectively (27,28), indicating a lower incidence in the present study. The reasons for this difference can be explained by the results of new published studies. Another study conducted in 35 European countries (2003) on 16-year-old students showed that the prevalence of lifelong smoking among students was between 50% and 80% (29). Other studies in Cyprus and China reported the prevalence of smoking was 48% and 38% to 58% (30-31). Also, the results of this study showed that students aged 16 to 18 years old had the highest rate (10.6%) of smoking. In other countries, the rate in this age range was 16.1% to 18.9% (32-34). In comparison with other studies (29-34), our results demonstrate a lower prevalence of smoking. It seems that with regard to the reducing of the population rate in Iran during recent years by decreasing birth rates, family supervision has improved on children. This would accompany with less smoking and other risky behaviors among high school students, which demanded more studies.

The prevalence of smoking among males was 10.6%. This rate was 30.9% in another study in Iran (27). However, Mehrabi et al (2004) showed that the prevalence of cigarette smoking was 7.1% in men aged 15 to 24 years in Iran (35). Other studies in different nations reported this rate as 2.1% to 31.4% (36-39). The smoking has raised to the maximum level in developed and developing countries, however, it is declining slowly overtime (40). Our study also showed that the incidence of smoking among students has reduced during the 2 recent decades, which could be associated with Iran's Health Ministry planning according to the warnings and

concerns of the WHO regarding global increase of smoking (3). In this respect, families as the main pillar of the society could enhance their intimate relationship with children, change their attitudes towards smoking, and use effective management means to reduce adolescent smoking (41). Furthermore, it is most important for schools and the community to have a comprehensive preventive program for smoking among students (42).

Our results represented that the prevalence of cigarette smoking was 4.5% in female students. Mehrabi et al (2005) showed the prevalence of smoking in females aged 15 to 64 and 15 to 24 years was 0.9% and 0.3%, respectively (35), which is lower than our study. Studies in other countries show that female students in Malaysia, Norway, Poland, and Enggland had the prevalence of 2.4%, 0.6%, 9.6% and 7%, respectively (36-38), indicating almost higher prevalence of smoking among Iranian female students compared to their peers. In developed countries, the prevalence of smoking among women is decreasing, and the trend is steadily increasing in developing nations (40). Because of the cultural and social reasons and constrains, it seems that the actual prevalence of cigarette smoking among Iranian female students is higher than the results of the present study. It is believed that the prevalence of smoking in Iranian female students in the last 2 decades has had a declining trend, which shows the correct and coherent planning in area (3). However, despite the WHO recommendations, smoking rates among Iranian female students are high, but industrialized nations have done a great deal to reduce and prevent cigarette smoking and have successfully implemented programs aimed at improving students' awareness and changing their attitudes and behaviors regarding smoking (43). Given the high prevalence of cigarette smoking by Iranian students, it is needed to implement policies by the government to reduce tobacco use, adopt appropriate and applicable strategies such as advertising, warning videos, enhance cognitive skills, and improve lifestyle (42).

# Nazarianpirdosti, Abdi, Abdi, et al.

#### Limitation

Due to the different variations in the prevalence of nicotine use at different times and places, one of the limitations of this study was to present the prevalence of smoking as mean/median. Another limitation of this study was the limitation of Iranian databases that could not combine different keywords. Another limitation of our study is that we specifically looked at the prevalence of smoking, not other tobacco products.

#### Conclusion

In this study, the prevalence of cigarette smoking was different in various regions of Iran and the overall prevalence was 7.9%, and the prevalence was higher among male students. Given the importance of smoking prevalence among students and the lack of attention to this issue in most Iranian schools, planning for strict preventive measures is highly recommended.

# Acknowledgment

This study is resulted from an approved project of student research committee of Kermanshah university of medical sciences with No. 97357 and research ethics code: IR.KUMS.REC.1397.176. We grateful to all the officials who helped us with the approval process of this project.

## **Conflict of Interest**

The authors declare that they had no financial and nonfinancial competing interests.

#### References

- Alotaibi SA, Alsuliman MA, Durgampudi PK. Smoking tobacco prevalence among college students in the Kingdom of Saudi Arabia: Systematic review and meta-analysis. Tob Induc Dis. 2019:17:35.
- Jodalli PS, Panchmal GS. Socioeconomic Correlates and Key Aspects of Tobacco Surveillance Using Global Adult Tobacco Survey Among College Students of Mangaluru, South India. Cureus. 2019;11(2):e4115.
- World Health Organization. WHO global report on trends in prevalence of tobacco smoking 2015. World Health Organization; 2015:1. Available at: https://apps.who.int/iris/bitstream/handle/10 665/156262/9789241564922 eng.pdf
- Goodchild M, Nargis N, Tursan d'Espaignet E. Global economic cost of smoking-attributable diseases. Tob Control. 2018;27(1):58-64.
- Arrazola RA, Seidenberg AB, Ahluwalia IB. Percentage of current tobacco smoking students receiving help or advice to quit: Evidence from the Global Youth Tobacco

- Survey, 56 countries, 2012-2015. Tob Prev Cessat. 2019;5:5.
- Ghodsi H, Mokhtari Lake N, Asiri S, Kazem Nezhad Leili E. Prevalence and correlates of cigarette smoking among male students of Guilan University of Medical Sciences. J Holist Nurs Midwifery. 2012;22(1):38-43.
- Mohammadpoorasl A, Bahari A, Marin S, Hajizadeh M. Obscenity of Cigarette and Hookah Smoking in Iranian Adolescents: A Longitudinal School-based Study. Int J Prev Med. 2019; 10:47.
- Ramzankhani A, Rezaie M, Osmani F, Javanmardi E, Niknami S. Relationship between Health Literacy Skills and Adoption of Preventive Smoking Behaviors among University Students. SJIMU. 2019;27(2):11-20.
- Ataeiasl M, Sarbakhsh P, Dadashzadeh H, Augner C, Anbarlouei M, Mohammadpoorasl A. Relationship between happiness and tobacco smoking among high school students. Epidemiol Health. 2018;40:e2018009.
- Schauer GL, Agaku IT, King BA, Malarcher AM. Health care provider advice for adolescent tobacco use: results from the 2011 National Youth Tobacco Survey. Pediatrics. 2014 Sep 1;134(3):446-55.
- Chong C, Rahman A, Loonat K, Sagar RC, Selinger CP. Current smoking habits in British IBD patients in the age of e-cigarettes. BMJ Open Gastroenterol. 2019;6(1):e000309.
- 12. Aridgides DS, Mellinger DL, Armstrong DA, Hazlett HF, Dessaint JA, Hampton TH, et al. Functional and metabolic impairment in cigarette smoke-exposed macrophages is tied to oxidative stress. Sci Rep. 2019;9(1):9624.
- Kiriyama H, Kaneko H, Itoh H, Yoshida Y, Nakanishi K, Mizuno Y, et al. Effect of cigarette smoking on carotid artery atherosclerosis: a community-based cohort study. Heart Vessels. 2020;35(1):22-9.
- Santucci C, Bosetti C, Peveri G, Liu X, Bagnardi V, Specchia C, et al. Dose-risk relationships between cigarette smoking and ovarian cancer histotypes: a comprehensive meta-analysis. Cancer Causes Control. 2019;30(9):1023-32.
- Chaman R, Khosravi A, Sajedinejad S, Nazemi S, Fereidoon Mohasseli K, Valizade B, et al. Smoking and Its Related Factors Among Iranian High School Students. Iran J Psychiatry Behav Sci. 2015;9(4):e1583.
- Cunha SB, Araújo RC, Oliveira JV, Mola R, Pitangui AC. Factors associated with current tobacco use among adolescents and young students. J. pediatr.(Rio J.). 2020:447-55.
- Nosratabadi M, Halvaiepour Z, Abootorabi SH. Craving for cigarette smoking among male adolescents in Isfahan based on mindfulness and emotional self-regulation. Int J Adolesc Med Health. 2017;30(6).
- Azagba S, Baskerville NB, Minaker L. A comparison of adolescent smoking

- initiation measures on predicting future smoking behavior. Prev Med Rep. 2015; 2:174-7.
- Roohafza H, Omidi R, Alinia T, Heidari K, Mohammad-Shafiee G, Jaberifar M, et al. Factors associated with smoking contemplation and maintenance among Iranian adolescents. East Mediterr Health J. 2018;24(8):714-21.
- Karimi M, Mohamamd K, Rahimiforoushani A, Hosseini M, Mohammadpoorasl A, Nourijelyani K. A multilevel latent class analysis of smoking stages in adolescents and its predictors. Acta Med Iran. 2018 Nov 26:526-34.
- Nosratabadi M, Halvaiepour Z. The mediating role of emotion regulation in relationship between criticism and cigarette smoking among male adolescents. Int J High Risk Behav Addict. 2018 Jun 30;7(2).
- 22. Vandenbroucke JP, Von Elm E, Altman DG, Gøtzsche PC, Mulrow CD, Pocock SJ, Poole C, Schlesselman JJ, Egger M, Strobe Initiative. Strengthening the Reporting of Observational Studies in Epidemiology (STROBE): explanation and elaboration. PLoS Med. 2007 Oct 16;4(10):e297.
- Alaee R, Kadivar P, Mohammadkhani S, Sarami G, Alaee S. The Prevalence of Tobacco, Hubble-Bubble, Alcoholic Drinks, Drugs, and Stimulants among High-School Students. Research on Addiction. 2011;5(18):99-114.
- 24. Kelishadi R, Heshmat R, Shahsanai A, Djalalinia S, Motlagh ME, Keikha M, et al. Determinants of Tobacco and Hookah Smoking in a Nationally Representative Sample of Iranian Children and Adolescents: The CASPIAN-IV Study. Iran Red Crescent Med J. 2016; 18(8):e31099.
- 25. mohammad Bakhshani N. Prevalence of smoking and drug abuse in students of Zahedan high schools. Zahedan Journal of Research in Medical Sciences. 2004;6(1):59-65..
- Pirdehghan A, Rezaee MP, Mirzababaee B. Epidemiology of substance abuse among Iranian adolescents (Yazd: 2014). Iran J Psychiatry Behav Sci. 2017;11(4):e3743-.
- 27. Afarin Rahimi-Movaghar, Mitra Hefazi, Masoumeh Amin-Esmaeili, Elaheh Sahimi-Izadian, Reza Yousefi-Nooraie. Lifetime prevalence of tobacco use among high school students in Iran: a systematic review. Payesh. 2012; 11 (3):337-349. (Persian).
- 28. Amin-Esmaeili M, Rahimi-Movaghar MA, Sahimi-Izadian E, Hefazi M, Razaghi EM, Yousefi-Nooraie R. The prevalence of

- smoking among Iranian middle school students, a systematic review. Iran J Psychiatry. 2007;2(4):157-64.
- 29. Hibell B, Andersson B, Bjarnason T, Ahlström S, Balakireva O, Kokkevi A, Morgan M. Alcohol and other drug use among students in 35 European countries. The ESPAD Report. 2003;2004. Available at: http://www.espad.org/content/espad-report-2003-alcohool-and-other-drug-use-among-students-35-european-countries
- Christophi CA, Kolokotroni O, Alpert HR, Warren CW, Jones NR, Demokritou P, et al. Prevalence and social environment of cigarette smoking in Cyprus youth. BMC Public Health. 2008; 8:190.
- 31. Johnson CA, Palmer PH, Chou CP, Pang Z, Zhou D, Dong L, Xiang H, Yang P, Xu H, Wang J, Fu X. Tobacco use among youth and adults in Mainland China: The China Seven Cities Study. Public Health. 2006; 120:1156-69.
- 32. Kusumawardani N, Tarigan I, Suparmi, Schlotheuber A. Socio-economic, demographic and geographic correlates of cigarette smoking among Indonesian adolescents: results from the 2013 Indonesian Basic Health Research (RISKESDAS) survey. Glob Health Action. 2018;11(sup1):1467605.
- East K, Hitchman SC, Bakolis I, Williams S, Cheeseman H, Arnott D, et al. The Association Between Smoking and Electronic Cigarette Use in a Cohort of Young People. J Adolesc Health. 2018;62(5):539-47.
- 34. Wojtyła-Buciora P, Stawińska-Witoszyńska B, Żukiewicz-Sobczak W, Wojtyła C, Biliński P, Urbaniak M, et al. Trends in smoking among secondary school and high school students in Poland, 2009 and 2011. Int J Occup Med Environ Health. 2017;30(5):763-73.
- 35. Mehrabi S, Delavari A, Moradi G, Esmailnasab E N, Pooladi A, Alikhani S et al . Smoking among 15-to 64-Year-Old Iranian People in 2005. irje. 2007; 3 (1 and 2):1-9
- Jawad M, Power G. Prevalence, correlates and patterns of waterpipe smoking among secondary school students in southeast London: a cross-sectional study. BMC Public Health. 2016;16:108.
- Lim KH, Lim HL, Teh CH, Kee CC, Khoo YY, Ganapathy SS, et al. Smoking among schoolgoing adolescents in selected secondary schools in Peninsular Malaysia- findings from the Malaysian Adolescent Health Risk Behaviour (MyaHRB) study. Tob Induc Dis. 2017; 15:9.
- 38. Aarø L, Mazur J, Zatoński W, Samdal O. Trends in smoking among Polish and Norwegian youth 1986-2014. J Health Inequal. 2016;2(1):44-51.
- 39. Page RM, Dennis M, Lindsay GB, Merrill RM. Psychosocial Distress and Substance

- Use Among Adolescents in Four Countries: Philippines, China, Chile, and Namibia. Youth Soc. 2011;43(3):900-30.
- 40. Mackay J, Eriksen M, Eriksen MP. The tobacco atlas. World Health Organization; 2002. Pages:22-39
- 41. Steeger CM, Epstein M, Hill KG, Kristman-Valente AN, Bailey JA, Lee JO, Kosterman R. Time-varying effects of family smoking and family management on adolescent daily smoking: The moderating roles of behavioral disinhibition and anxiety. Drug Alcohol Depend. 2019: 204:107572.
- 42. Sarchielli P, Di Filippo M, Nardi K, Calabresi P. Sensitization, glutamate, and the link between migraine and fibromyalgia. Curr Pain Headache Rep. 2007;11(5):343-51.
- 43. Gharlipour Z, Hazavehei S, Moeini B, Nazari M, Beigi A, Tavassoli E, Heydarabadi A, Reisi M, Barkati H. The effect of preventive educational program in cigarette smoking: Extended Parallel Process Model. J Educ Health Promot. 2015;4
- 44. Ahmadi J, Hasani M. Prevalence of substance use among Iranian high school students. Addict Behav. 2003;28(2):375-9.
- 45. Ahmadi J, Alishahi M, Alavi M. Substance use disorders in a sample of Iranian secondary school students. Soc Indic Res. 2004 Feb;65(3):355-60.
- 46. Mohammad-Alizadeh-Charandabi S, Mirghafourvand M, Tavananezhad N, Karkhaneh M. Prevalence of cigarette and water pipe smoking and their predictors among Iranian adolescents. Int J Adolesc Med Health. 2015;27(3):291-8.
- 47. Anbarlouei M, Sarbakhsh P, Dadashzadeh H, Ghiasi A, Ataieasl M, Dorosti A, et al. Cigarette and hookah smoking and their relationship with self-esteem and communication skills among high school students. Health Promot Perspect. 2018;8(3):230-6.
- Alireza Ayatollahi S, Mohammadpoorasl A, Rajaeifard A. Predicting the stages of smoking acquisition in the male students of Shiraz's high schools, 2003. Nicotine Tob Res. 2005;7(6):845-51.
- 49. Bidel Z, Nazarzadeh M, SaburMohamadi M. Smoking stages, prevalence of drug abuse and role of associated psychological and social factors: a study on male high school students in llam city. JKMU. 2014;21(1).
- 50. Farshidi H, Aghamolaei T, Hosseini Z, Ghanbar Nejad A, Hosseini F A. Cigarette Smoking Based on Prototype Willingness Model in Male High School Students, Int J High Risk Behav Addict. 2018 ; 7(1):e63209.
- 51. Ghavidel N, Samadi M, Kharmanbiz A, Asadi A, Feyzi A, Ahmadi R, Abedini M,

- Hosseini F. Investigation of substance use prevalence and the interrelated factors involved through third-year high school students in Nazarabad city from January 2008 to June 2008. RJMS. 2012;19(97):28-36
- 52. Habib E, Shiraz AS, Naseri-Kouzehgarani G, Hooman S, Reza MM. The determinants of high school students smoking habits with special focus on teachers smoking in Iran: a population based study. Pneumologia. 2012;61(1):28-33.
- 53. Habibi M, Besharat M-A, Ferrer-Wreder L. A Comp Active Study of Smoking Prevention Indexes and Effect of Individual, Family, and Peers Risk Factors in Adolescent's Smoking: Smoker and Non-Smoker High School Students. Social Psychology Research. 2011;1(4):19-44.
- 54. Heydari Gr, Sharifi H, Hosseini M, Masjedi Mr. The effect of family on cigarette consumption of high school students in Tehran-2003. Pejouhandeh. 2005;9(5):253-256.
- 55. Heydari G, Sharifi H, Hosseini M, Masjedi MR. Prevalence of smoking among high-school students of Tehran in 2003. East Mediterr Health J. 2007;13(5):1017-21.
- Jamshidi F, Nazari N, Seyedian S, Mogahi S, Nabipour A, Dadgarinejad A, et al. Prevalence of smoking and related factors among high school students in Ahvaz city, Iran. Asian J Pharm. 2018;12(3):S1094-S9.
- Karimi M, Kaveh MH, Morowatisharifabad MA, Dehghani A, Dastjerdi G. Cigarette Smoking Experience and its related Socio-demographic and Environmental Risk Factors in High School Boy Students, Shiraz-Iran. IJP. 2017;5(2):4263-74.
- Karimy M, Niknami S, Heidarnia AR, Hajizadeh I, Montazeri A. Prevalence and determinants of male adolescents' smoking in iran: an explanation based on the theory of planned behavior. Iran Red Crescent Med J. 2013;15(3):187-93.
- 59. Kelishadi R, Ardalan G, Gheiratmand R, Majdzadeh R, Delavari A, Heshmat R, et al. Smoking behavior and its influencing factors in a national-representative sample of Iranian adolescents: CASPIAN study. Prev Med. 2006;42(6):423-6.
- Khajehdaluee M, Zavar A, Alidoust M, Pourandi R. Smoking among high school students of an area with medium socioeconomic status. J Pak Med Assoc. 2014;64(3):291-5.
- 61. Meysamie A, Mahdiin Z, Seddigh L. Frequency of tobacco use among students in Tehran city. Tehran Univ Med J. 2015; 73 (7):515-526
- 62. Moeini B, Poorolajal J, Gharghani ZG. Prevalence of cigarette smoking and associated risk factors among adolescents in Hamadan City, west of Iran in 2010. J Res Health Sci. 2012;12(1):31-7.
- 63. Moghimbeigi A, Eshraghian MR, Mohammad K, Nourijelyani K, Husseini M. Determinants number of cigarette smoked with Iranian

- adolescents: A multilevel zero inflated poisson regression model. Iran J Public Health. 2009;38(4):91-6.
- Fereshteh M, Zakarianejad M, Valizadeh F. Determinants of smoking behavior among male high school students in Babolsar, Iran. J Mazandaran Univ Med Sci. 2014;24(116):216-22.
- 65. Mohammadi S, Ghajari H, Valizade R, Ghaderi N, Yousefi F, Taymoori P, et al. Predictors of Smoking among the Secondary High School Boy Students Based on the Health Belief Model. Int J Prev Med. 2017;8:24.
- 66. Mohammadpoorasl A, Nedjat S, Fakhari A, Yazdani K, Foroushani AR, Fotouhi A. Substance abuse in high school students in association with socio-demographic variables in northwest of iran. Iran J Public Health. 2012;41(12):40-6.
- Mohammadpoorasl A, Nedjat S, Fakhari A, Yazdani K, Fotouhi A. Predictors of transition in smoking stages in Iranian adolescents: latent transition analysis. East Mediterr Health J. 2014;20(5):330-9.
- 68. Mohtasham Amiri Z, Cirus Bakht S, NikRavesh Rad S. Cigarette Smoking Among Male High School Students in Rasht. jour guilan uni med sci. 2008; 17 (65):100-107
- 69. A. Mojahed ,NM. Bakhshani , [Prevalence of smoking and drug abuse in students of Zahedan high schools], J. Zahedan Univ. Med. Sci. Health Serv. 2004; 6 (1): 59-65.
- Namakin K, Sharifzadeh G, Miri M. Prevalence of cigarette smoking and evaluation of attitude and knowledge in its high school boys in Birjand, 2005. J Birjand Univ Med Sci.. 2008; 15 (1)
- 71. Nazarzadeh M, Bidel Z, Ayubi E, Bahrami A, Tezval J, Rahimi M, Jafari F. A survey of smoking prevalence and related risk factors among Zanjan students in 2011-2012. J Adv Med Biomed Res. 2013;21(84):111-24.
- 72. Nazarzadeh M, Bidel Z, Ayubi E, Bahrami A, Jafari F, Mohammadpoorasl A, et al. Smoking status in Iranian male adolescents: a cross-sectional study and a meta-analysis. Addict Behav. 2013;38(6):2214-8.
- 73. Pasharoush I, Khoushbou s, Rezaei M, Saeidi Mr. Frequency and related factors of smoking in high school girls in Kermanshah (2004). Behbood J. 2010; 13 (4): 309-319.
- 74. Pirdehghan A, Vakili M, Arab M, Aghakoochak A. Smoking frequency and modeling the underlying predicting factors of tobacco smoking

- among high school students in Yazd city, 2012. JSUMS. 2014:16.
- 75. Poureslami M. Assessment of beliefs about cigarette smoking in middle school students in Tehran: Implications for intervention. Arch Iran Med. 2003;6(2):95-102.
- Rahmanian K JA, Khaloui A. Determinants of Cigarette Smoking in High School Students in Jahrom. Faculty of Paramedical Sciences, Tehran University of Medical Sciences. 2007(4):88-96.
- Rakhshani F, Abdolatif E, Charkazi A, Haftsavar M, Shahnazi H, Jan Ea. Effect of education on smoking prevention in students of Zahedan. Journal of health system research. 2010. 6 (2):267-275.
- Ramezankhani A, Zaboli FS, Zarghi A, Masjedi MR, Heydari GR. Smoking habits of adolescent students in Tehran. Tanaffos. 2010; 9 (2): 33-42.
- 79. Ramezan Khani A, Sarbandi zaboli F, Zarghi A, Heydari Gr, Masjedi Mr. Pattern of cigarette smoking in adolescent students in Tehran. Pejouhandeh. 2010;15(3).
- Rezaei F, Noroozi M, Mansourian M, Safari O, Jahangiry L. The role of social and familial factors as predicting factors related to hookah and cigarette smoking among adolescents in Jahrom, South of Iran. Int J Pediatr. 2017;5(5):4929-37.
- 81. Roohafza H, Heidari K, Alinia T, Omidi R, Sadeghi M, Andalib E, et al. Smoking motivators are different among cigarette and waterpipe smokers: The results of ITUPP. J Epidemiol Glob Health. 2015;5(3):249-58.
- 82. Sarraf-Zadegan N, Boshtam M, Shahrokhi S, Naderi GA, Asgary S, Shahparian M, et al. Tobacco use among Iranian men, women and adolescents. Eur J Public Health. 2004;14(1):76-8.
- 83. Javadzade H, Shahnazi H, Sharifirad Gh, Reisi M, Tavassoli E. The Status of Knowledge and Belief of Pre-University Male Students in Isfahan, Iran, on Smoking and Its Harmful Effects and the Prevalence of Smoking among Them. J Health Syst Res 2013; 9(6): 587-93.
- 84. 85. Zia aldini Sh, Kheradmand A, Nakhaei N, Taherzadeh H. Prevalence of cigarette smoking and relevant factors among school students in south of Iran. journal of fundamentals of mental health. 2008;10(3).39.