Opportunistic Challenges of Computer-aided Drug Discovery of Lipopeptides: New Insights for Large Molecule Therapeutics

Manisha Yadav and J. Satya Eswari *

Department of Biotechnology, National Institute of Technology Raipur, C.G., India

Abstract

Computer-aided drug designing is a promising approach to defeating the dry pipeline of drug discovery. It aims at reduced experimental efforts with cost-effectiveness. Naturally occurring large molecules with molecular weight higher than 500 Dalton such as cationic peptides, cyclic peptides, glycopeptides and lipopeptides are a few examples of large molecules which have successful applications as the broad spectrum antibacterial, anticancer, antiviral, antifungal and antithrombotic drugs. Utilization of microbial metabolites as potential drug candidates incur cost effectiveness through large scale production of such molecules rather than a synthetic approach. Computational studies on such compounds generate tremendous possibilities to develop novel leads with challenges to handle these complex molecules with available computational tools. The opportunities begin with the desired structural modifications in the parent drug molecule. Virtual modifications followed by molecular interaction studies at the target site through molecular modeling simulations and identification of structure-activity relationship models to develop more prominent and potential drug molecules. Lead optimization studies to develop novel compounds with increased specificity and reduced off targeting is a big challenge computationally for large molecules. Prediction of optimized pharmacokinetic properties facilitates development of a compound with lower toxicity as compared to the natural compounds. Generating the library of compounds and studies for target specificity and ADMET (Absorption, Distribution, Metabolism, Excretion and Toxicity) for large molecules are laborious and incur huge cost and chemical wastage through in-vitro methods. Hence, computational methods need to be explored to develop novel compounds from natural large molecules with higher specificity. This review article is focusing on possible challenges and opportunities in the pathway of computeraided drug discovery of large molecule therapeutics.

* Corresponding author:
J. Satya Eswari, Ph.D.,
Department of Biotechnology,
National Institute of Technology,
Raipur, India
Tel: +97 52135824
E-mail:
satyaeswarij.bt@nitrr.ac.in,
eswari_iit@yahoo.co.in
Received: 4 April 2022

Accepted: 27 Aug 2022

Keywords: Antifungal agents, Cyclic peptides, Drug discovery, Glycopeptides, Lipopeptides

To eith this articles, Vodes, M. Egyari IS. Opportunistic Challenges of Computer sided Drug.

To cite this article: Yadav M, Eswari JS. Opportunistic Challenges of Computer-aided Drug Discovery of Lipopeptides: New Insights for Large Molecule Therapeutics. Avicenna J Med Biotech 2023;15(1):1-13.

Introduction

Exceptionally diversified bioactivity of natural products leads to the high demand to explore them as potential drugs. Limited accessibility of natural products is often replaced with organic synthesis. As it is well recognized, natural compounds of complex structures are difficult to derive through pure chemical synthesis. Semi-synthesis approach solves to retain the original activity of natural products with certain chemical modifications which also enables the bioactive derivatives into more drug-like compounds ^{1,2}. Hence, novel derivatives are developed in order to yield potential compounds with better medicinal value.

Predominantly, natural compounds with structural modifications are performed in an attempt to achieve the target selectivity, better potency and additional properties of the drug. Small molecule therapeutics are generally found with the molecular eight less than 500 *Dalton* and follows the Lipinski's rule of 5. While large molecules are found with molecular weight above 500 *Dalton*. Various microbial peptide-based large molecules such as lipopeptides and glycopeptides are natural bioactives which are produced as microbial metabolites and are found with various medicinal properties such as antifungal, antibacterial, antimicro-

bial, antitumor, antiviral, antiparasitic and hemolytic activities ^{3,4}. One such example of an emerging peptide therapeutics is lipopeptide-based drugs ⁵. These are microbial by-products of natural origin.

Lipopeptides are produced as secondary metabolites majorly from the bacteria of *Bacillus* species 6,7 . These are amphiphilic compounds with one hydrophobic fatty acid tail and a cyclic hepta to deca peptide core with a molecular weight of 1-1.5 kDa $^{8-11}$.

Structural modification in microbial lipopeptides can enable these natural compounds for desired and selective drug-like derivatives. Computer-aided drug designing of such large molecules have not been explored much because of their complex structure 9,12. Computational drug discovery is a cost-effective way to understand the drug designing at the molecular level. Several studies have been reported on the drug discovery of small molecules and various capable in silico methods are also available in order to develop the optimized drug molecules with improved specificity for the target proteins of a particular disease ¹³. These results are validated and closely related to what has been developed in vitro but in silico methods narrow down the research process through virtual screening because these can give insight into the structure-activity relationship of the drug molecule ^{14,15}. Such *in silico* methods have certain limitations when it comes to large molecule-based drugs such as peptides, peptidomimetics and proteinogenic pharmaceuticals 16. Although such big structures of peptide-based drugs bring more opportunistic probability to designing more specific drug molecules because these large molecules are available with various functional groups to lie upon and tweak the structure so as to fit into the binding pocket of the target protein ^{17,18}.

This leads to increased specificity and lowers the off-targeting of the drug molecules which is a common problem with small molecule-based drugs and subsequent side effects of off-targeting can also be taken care of ¹⁹. Utilizing large molecules in drug discovery bring lots of challenges and opportunities have been explored in this review article. Development of *in silico* methods and various computational tools are of great help in bringing such complex molecules in the drug discovery pipeline. Such techniques as molecular docking give deeper insight at the molecular level so that to develop more potent drugs for the specific targets.

Complex structures of peptide-based drugs give more opportunity to play with the structure for the drug discovery researchers look for the critical component of drug activity which are called the pharmacophore. Retaining the pharmacophore of the drug and addition of potential functional groups for improved drug efficacy are now possible with computer-aided drug design. Here the utilization of natural compounds such as microbial peptides such as lipopeptides and glycopeptides serve as the template for designing the novel drug

derivatives through a various structure-based and analogue-based drug designing ²⁰. Analogue-based drug discovery is a semisynthetic approach where in novel analogs of natural compounds are targeted as prospective drug candidates. It is cost-effective, environment friendly, safe and less toxic approach than using the synthetic approach of designing and production of synthetic peptide-based drugs which are expensive and require tedious lab work in designing such complex compounds ²¹.

Requirement of in-depth studies on computer-aided drug discovery of large molecules is indicative because no such studies have been reported specifically dedicated to challenging opportunities while working on large molecule therapeutics. Peptide therapeutics have been explored with in-vitro studies well in combating drug resistance in cancer treatment. But there is a need to explore large molecule compounds through natural origin through computational methods. Hence, we have put together the consolidated studies on large molecule therapeutics while working with in silico methods. Target specificity is challenging with small molecules which is attainable with large molecule therapeutics. This review article will be of help to the researchers working on drug resistance in cancer treatment and infectious diseases to accelerate their studies in the direction of utilizing computational techniques for developing potential drugs in a cost-effective and environment friendly manner.

Lead optimization of a large molecule is a laborious task that includes multiple chains of chemical reaction with a low probability of success. Conclusively it is a hit and trial method, which is a reason for failure in defeating drug resistance. Hence, the coupling of computational tools for the identification of structure-activity relationship studies, attaining target specificity and analyzing the receptor-ligand interaction can be done in a synchronized way to generate more prominent novel lead to test clinically ²³.

Peptide Therapeutics

Development of peptide therapeutics has achieved wide interest because of their being prospective drug candidates. These are regarded to be safe, highly selective, and efficacious with better tolerability and exhibit a promising pharmacological profile ^{29,30}. Production of peptide-based pharmaceuticals are consequently more economical because of the lesser production complexity owing to their inherently smaller size as compared to the protein therapeutics. Hence, they are found more agility in their pharmacokinetic properties at the same time. The abovementioned features distinguishing properties which place them apart from protein-based biopharmaceuticals and small molecule drugs ³¹. So far, there have been existence of around 7000 peptides of natural origin which have been shown to exhibit a broad range of bioactivities such as tumour homing, antiparasitic, antiviral, antihypertensive, antiangiogenic, antimicrobial, antibiofilm, anticancer, etc. Consequently, these can be targeted against various diseases like diabetes, cancer, cardiovascular diseases, *etc* ³²⁻³⁴. Till now, approximately 60 peptide-based drugs have been approved by FDA ³⁵, whereas 150 more peptides are currently in the preclinical and clinical studies. Research interest in peptide therapeutics have been increased due to high specificity and relatively lower toxicity derived from tight binding to the targets. However, understanding of the molecular mechanism of protein-peptide interaction has important implications on understanding the pharmacology of drug ³⁶.

Nowadays, peptide-derived drugs are receiving much attention as promising drug candidates due to the opportunity in the rational design of novel derivatives. Rational design of derivatives of peptide therapeutics generally require characterization of the underlying interaction of protein and a peptide drug at the structural level ³⁷. The challenge with such large molecule therapeutics is difficult in conducting structural characterization, hence reliable and powerful computational tools are required. In recent years, various approaches have been developed for the understanding of proteinpeptide interaction at the molecular level by peptide docking. This helps in the prediction of protein-peptide complex structure and this also includes varying degrees of information about its binding conformations. Computational methods such as fragmented docking and incremented docking can resolve the visualization of interaction of peptide-based drugs at the molecular levels 38.

Lipopeptides

Lipopeptides are microbial metabolites that are majorly produced by *Bacillus* species. These are amphiphilic compounds composed of one cyclic peptide moiety of seven to ten residues and a fatty acid side chain. The molecular weight of microbial lipopeptides is approximately 1-1.2 *kDa*. These are known for their broad-spectrum activity as pore-forming, antimicrobial, antiparasitic, anti-tumor, biosurfactant, anti-obesity and antiviral properties. Daptomycin is the first FDA-approved lipopeptide known. Similarly, surfactin, fengycin, iturin, tsushimycin, polymyxin, vancomycin and aspartocin are a few examples of microbial lipopeptides with antimicrobial and anticancer properties 8,22,23.

Discussing physico-chemical properties and structure of a large molecule surfactin, which is an example of amphiphilic cyclic lipopeptide, it constitutes a heptapeptide (ELLVDLL) wherein the chiral sequence LLDLLDL is interlinked with a 12-16 carbon long β-hydroxy fatty acid chain to form a lactone ring structure (Figure 1). Position of hydrophobic amino acid residues are 2, 3, 4, 6 and 7. While two negative charges are introduced through glutamyl and aspartyl residues at position 1 and 5, respectively. Generally, various surfactin isoforms are also found as a mixture of peptide derivatives with a varied length of aliphatic chain in the cell ^{11,12,24}. Surfactin adopts a β-sheet structure with a horse-saddle structure characteristically,

Figure 1. 2Dimesional structure of lipopeptide Surfactin (cyclic peptide with fatty acid side chain).

probably which is responsible for its biological activeties of the broad spectrum. Table 1 is depicting a list of peptide therapeutics with their applications and mechanism of action ^{6,23,25-28}.

Short cationic peptides

Antimicrobial cationic peptides are produced by various organisms, plants and insects. These are majorly produced as a part of the immediate effect of a nonspecific defense mechanism against infections. There is an emergence of developing novel class of antibiotics, due to the increasing antibiotic resistance amongst bacterial pathogens. Hence, cationic peptides are discovered and developed as new class of anti-infective agents through clinical trials ³⁹. Apart from the antimicrobial properties of such peptides are capable to play an effective role in innate immunity and to regulate the gene expression in eukaryotic cells, hence can be explored for diseases like cancer ^{40,41}.

Cyclic peptides

Polypeptide chain with a circular bond sequence is called cyclic peptides. This is through the bonds between the carboxyl and amino group of peptides, for example cyclosporin, bacitracin, colistin, amanitin, *etc*. Many cyclic peptides have been developed in laboratories and many are found in nature. The length of such peptides varied from 2 to 100 residues. They are frequently antimicrobial and toxic in nature. These properties have various medical applications as antibiotics, immunosuppressive agents ⁴². Generally, the thin layer chromatography technique is used for the detection of cyclic peptides in crude extracts of biomass ⁴³.

Advantages of microbial peptides

Cyclization of peptide for structural rigidity: Beyond Lipinski's rule of five. The biggest challenge of using peptide-based drugs including cyclic peptides and short cationic peptides, these large molecules distinctively disobey the Lipinski's rule of five. According to which such drugs are generally of higher molecular weight

Computer-Aided Drug Discovery of Lipopeptides

Table 1. Large molecule therapeutics with mechanism of action and current status

| Drug | Class | Primary moleculartarget(s) | Mechanism of action | Target microorganism/disease |
|--|-------------------------|--|--|--|
| Surfactin | Lipopeptide | AKT-ERK pathway ROS-JNK pathway | Inhibition of cellsurvival signal | Antiviral, anticancer, antifungal, antithrombotic, antibacterial |
| Vancomycin | Glycopeptide | Gram positive bacteria cell-wall synthesis | Inhibition of peptidoglycan synthesis | Multi-drug resistant gram-negative bacteria |
| Iturin | Marine lipopeptide | Induction of apoptosis | Cell cycle arrest | Antifungal, anticancer |
| Fengycin | Lipopeptide | Fungal cell membrane | Inhibition of DNA synthesis | Antifungal, anticancer |
| Daptomycin (FDA-approved drug marketed as cubicin) | Lipopeptide | Ca ⁺⁺ dependent ionchannels/ phosphatidylglyceroldependent cell penetration | Pore formation inhibition of cell wall biosynthesis disruption of bacterial cell membrane, ion leak out, rapid depolarization | Life threatening infections of gram-positive bacteria |
| Bacillomycin | Lipopeptide | Interaction with cell membrane & poreformation | ROS accumulation | Antifungal |
| Elagolix | Peptide therapeutics | Gonadotrophin-releasing hormone receptors | Antagonism | Diabetes |

mostly more than 500 Dalton. Another challenge needs to be considered is, the presence of free rotatable bonds which as per the rule of 5 limits to the presence of 10 rotatable bonds. However, the peptide-based drugs are abandoned with a greater number of free rotatable bonds. This challenge can be managed by the cyclization of the structure which is feasible with cyclic peptides 44. The reason the presence of a greater number of free rotatable bonds in drug molecules can make complex with surrounding multiple water molecules. This leads to the poor absorption of drugs in the gut and difficulty reaching the systemic circulation. Hence, cyclization of structure makes the less availability of free rotatable bonds and brings more rigidity constraint in the structure of the drug ^{45,46}. More number of the hydrogen bond donor and acceptor group in the peptide-based drugs give many opportunities to develop the drug molecule with increased specificity. The drug molecule can be designed to obtain the desired bonds to occupy the deeper cavities of the binding pocket to inhibit the specific target protein 182 ^{17,47}.

Combating multidrug resistance with large molecules

Peptide-based drugs have revolutionized the fight against drug resistance be it the category of antimicrobial drugs and anticancer drugs. Such large molecule drugs are of great interest because there is a huge opportunity to tweak the structure to design the drug molecule with more favorable features to combat multidrug resistance ⁴⁸. The surface-active properties of amphiphilic lipopeptides have already proven to act upon the cell wall of microbes and the mechanism of action to disrupt the cell wall, hence are more potent against the drug resistance ^{49,50}.

There is a definite need to work more efficiently on the structure-activity relationship properties of lipopeptides so that to understand what mechanism is responsible for the toxicity and how the efficacy of such drugs can be improvised 51. Large molecules like lipopeptides exhibit the mechanism of action as the effective surface-active compounds, because of being an amphiphilic molecule. Hence their pore-forming capacity can disrupt the cell membrane and this leads to cell death 52,53. This mechanism is a strength of such compounds which are not only target driven. However, a mutation in the target protein is the biggest reason for drug resistance in infectious diseases as well as in cancer treatment. Alternative therapeutics with surface active properties can be advantageous in combating multi-drug resistance and keep them into the category of last resort antibiotics 54. Apart from this docking studies have proven the ability of large molecular inhibitors to dock the target protein at the multiple sites (Figure 2). The opportunity with improved selectivity for membranes can be attained with detailed structureactivity relationship studies with the help of powerful computational methods.

Lipopeptides as potential anticancer agents

Microbial lipopeptides produced from *Bacillus subtilis* are found with anticancer properties which includes inhibitory activity *in vitro* and *in vivo* against human breast cancer *via* the disruption of AKT-ERK pathway. The induction of apoptosis for melanoma skin cancer A375 cells have been reported which suggests the activity through an interaction of lipopeptide molecules with the plasma membrane and the K562 cells lines of leukemia associated with PARP (poly ADP-ribose protein), caspase-3 is also found sensitive against lipopeptides based anticancer studies. The lipopeptide compounds are composed of a hydrophobic fatty acid chain and hydrophilic cyclic peptide moiety

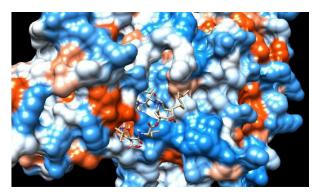


Figure 2. Molecular docking interaction: cyclic peptide drug docked with target protein (electrostatic surface interaction). The ability of cyclic peptide to inhibit target from multiple sites.

which make it a compound of interest from natural origin majorly from *Bacillus* species bacteria. These are found in various pharmaceutical applications as antifungal, antiviral, anticancer, antimicrobial, antiobesity, immunomodulators, plant inducers, *etc.* Many of them have been explored as antiviral agents and against SARS-Cov2 as well.

Iturin, surfactin and fengycin are the major *Bacillus* lipopeptides have been reported to be found with anticancer activities on extensive research. The suppression of the proliferation of human colon carcinoma on LoVo cell lines, suppression of TPA-induced invasion of breast cancer through inhibiting the expression of MMP9 and killing of MCF7 cell lines for human breast carcinoma through ROS/JNK mediated caspase/mitochondrial pathway is reported. Fengycin is reported to be active against 95D cell lines of non-small lung cancer ⁵⁵.

Owing to the potential effect of lipopeptides on cancer, various studies have been reported to decipher the mechanism of action of such large molecule therapeutic options. Exploring such compounds through computational studies will further aid-in for depiction of interaction, visualization of the complex with a receptor, understating the energies and exploring the opportunities for lead optimization and novel drug discovery from the compounds of natural origin ⁵⁶.

Opportunistic challenges with computational drug discovery

Drug design is a process which involves the finding of new drugs through an inventive process based on the structural knowledge of the biological target ⁵⁷. Mostly, drugs are small organic molecules that take part in the inhibition and activation of the function of biomolecular target *i.e.*, protein, resulting in a therapeutic benefit to curing a disease. Basically, drug design deals with predicting and designing molecules with complementary shape and charge for the target biomolecule to act upon and bind for therapeutic benefit. Drug design with aid of computer modeling techniques is referred to as computer-aided drug design ^{58,59}. Drug design that

incurs the known three-dimensional structure of the target protein is called as structure-based drug design ⁵⁹. Biopharmaceuticals including peptide therapeutics are generally large molecular compounds explored as drugs that are generally derived from microbial sources and synthetic approaches ⁶⁰. Chemical synthetic approach involves multiple steps of chemical reactions to obtain the final product which is an expensive, tedious and not an environment-friendly approach. On the other hand, computational drug discovery and designing of large molecule-based drugs is a challenging approach with a lot of opportunities in structural modification to obtain specificity for target and the disease. These kinds of tasks incurred huge money when it comes to *in vitro* and *in vivo* studies ¹³.

Computational studies can be of great help for initial screening, structural modification and identifying structure-activity relationship at the molecular level. Hence, the approach remarkably reduces the cost of drug discovery, if efficient in silico techniques and methods are employed. The fundamental goal of drug design is the prediction of binding interaction of given molecule and target and how strong the interaction is. Most often, molecular dynamics and molecular mechanics is used for the estimation of the strength of intermolecular interaction. These methods are also used for the prediction of conformations and changes in the conformation of the method when the interaction takes place 60. Ab initio, semi-empirical, quantum chemistry and density functional theory are the most sought methods used to generate optimized parameters for the calculations of molecular mechanics. These methods also provide an estimation of electronic properties such as polarizability and electrostatic potential etc. that influence the binding affinity of the candidate drug 61.

Computer-aided drug design is used in the following protocol of drug discovery (Figure 3):

- 1. Hit identification-Virtual screening (structure-based/ligand-based drug design)
- 2. Hit to lead-Optimization of selectivity and affinity (structure-based drug design, QSAR, *etc.*)
- 3. Lead Optimization of other pharmaceutical properties while maintaining affinity ¹³.

Structure-activity relationship (SAR/QSAR)

Relationship of the chemical structure of a compound or molecule with its corresponding activity is studied as the Structure-Activity Relationship (SAR). SAR analysis determines the chemical group which is responsible for a specific biological effect of the drug. This enables the effective structural modification for the improved potential of a bioactive compound (a drug) by altering the chemical structure. Medicinal chemist often uses chemical synthesis technique for the insertion of new chemical groups into the biochemical compound and further testing of modifications for the biological effects are done ^{62,63}. Large molecules such as cyclic lipopeptides come with huge opportunity for

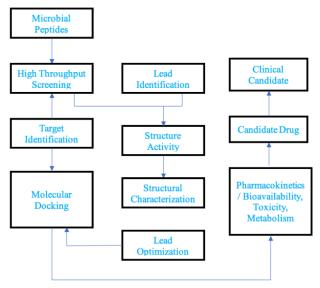


Figure 3. Generalized protocol: computer-aided drug designing (workflow for computer-aided drug discovery of peptides derived from microbial origin).

structural modification to improve the specificity towards the target protein. The opportunity with the help of SAR studies can be explored using various software available for 2D, 3D and field-based OSAR studies to explore the desired properties of drugs ⁶⁴. Studies based upon chromatographic indices and High Performance Liquid Chromatography (HPLC's) are used to predict the antibacterial activity and lipophilicity of short cationic lipopeptides respectively. The results obtained using Quantitative Structure Toxicity Relationship (QSTR) and Quantitative Structure Activity Relationship (QSAR) analysis, the models indicate the importance of lipophilicity. Since, lipophilicity is one of the vital physiochemical parameters determining the biological properties for xenobiotics. The crucial conclusion elucidated through such studies is that the lipopeptides exhibit nonspecific interaction between bacterial membranes and erythrocytes. On the basis of various affinities between bacterial and mammalian bilayers which plays a vital role in designing less toxic and more active antimicrobial lipopeptides ⁶⁵⁻⁷¹.

Drug target

A key biomolecule that is involved in a particular signaling and metabolic pathway associated with a specific disease or infectivity, pathology or survival of pathogenic microbe is called a biomolecular target (mostly a protein or nucleic acid). Antagonists, receptor agonists, modulators or inverse agonists, enzyme inhibitors or activators, ion channel blockers or openers are small molecules (drugs) that are complementary to the binding site of the target ⁷². Drug targets are not necessarily associated to cause disease but must be disease modifying ⁷³. In most cases, small molecules are designed to inhibit or enhance the function of the

target in their specific disease-causing pathway. Designed small molecules are complementary to the binding site of the target ⁷². Molecules are designed so as to improve specificity towards the target only and not to affect any other off-target molecule (anti-targets) because the interaction of drug with off-target may lead to undesired side effects ⁷⁴. Similarity in the binding site, it may lead to cross-reactivity between closely related targets identified through homology of the protein sequence may have high risk of side effects ⁷⁵.

Rational drug discovery

The searching for potential compounds complementary to the target protein starts with screening of libraries of drug compounds. This is generally done using screening assay in the wet lab experiments while a virtual screening is performed through computational tools if the structure of the target protein is available. In ideal condition, the selection of candidate drugs is based upon its drug-likeness, such as it should possess properties predicted in terms of oral bioavailability, minimal toxicity and appropriate metabolic and chemical stability ^{76,77}. Lipinski's rule of five, lipophilic efficiency and various scoring methods have been proposed in scientific literature to estimate drug metabolism ^{78,79}. A large number of drug properties need to be optimized simultaneously throughout the drug design process; this can be achieved through the multiobjective optimization 80. Due to the limitations in current techniques of prediction of efficacy and selectivity, drug design is still bounded to rationality and serendipity 81. With the discovery of large molecules, the challenge becomes more obvious but with huge opportunities, however, it is still possible with advanced techniques if combined in accordance such as machine learning and artificial intelligence with advanced drug discovery methods like molecular dynamics simulation and QSAR 82.

Analogue-based drug design

"Analogy" term is derived from the Latin and Greek word analogia. Since 1791, it is in practice in natural science to describe functional and structural similarity 83. The definition is employed to the analogue of existing compound which shares therapeutic and clinical similarity with the parent compound. Simple traditional methods of medicinal chemistry are used to generate analogues of drug such as for the synthesis of homologues, isosteres, vinylogues, positional isomers, ring system transformation, synthesis of twin ring and optical isomers ^{39,79}. Hence, the analogue-based approach is available with abundant opportunities for the designing of a large molecule. The lipopeptide molecule with the presence of a fatty acid chain of varied carbon length and a cyclic peptide moiety provide an enormous opportunity to tweak the structure to generate various analogous compounds from the parent microbial lipopeptide of natural origin by using a semisynthetic approach.

Molecular docking

Computational molecular docking methods have been immensely used for designing and development of small-molecule therapeutics with greater success. Similar attempts have been done for the peptide therapeutics. Though the docking methods used for depicting the interaction of small molecules are not justified to apply to the larger and flexible peptide compounds. Hence, this brought the interest in the development of methods for protein-peptide docking which is greatly applied to the drug design and development process for large molecules. The protein-peptide docking methods are extensively discussed in the review article provided by Ciemny M et al 80. The major challenges of proteinpeptide docking have been identified as the flexibility issue, a scoring problem that entails the selection of high accuracy models out of the generated various conformations and integrative modeling for integrating computational prediction into the experimental data. Various approaches to combat the hindrances and improve the accuracy level of predicting the interaction have been attempted to resolve 80. Recent development in protein-protein interaction and peptide docking has triggered the rapid development of computational approaches. So far, various drug discovery applications to handle peptide ligands have been designed which include virtual screening of inhibitors, predicting models of subangstrom-quality, prediction of specificity, experimental data interpretation and designing of peptides interfering with protein-protein interactions 80-82. Figure 4 is depicting the level of complexity in the drug discovery process for large molecule therapeutics. Recent studies have suggested the utilization of low-Root-Mean Square Deviation (RMSD) models over commonly used RMSD which could provide better quality information on complex molecules which identifies and includes most of the key interactions. In the current scenario, molecular docking studies are supported by experimental studies and the ambiguous experimental data are also needed to be supported by computational studies to define key interactions, visualization of the receptor-inhibitor complex. It is expected that applications of protein-peptide docking will be explored with advanced techniques for scoring methods, flexibility modeling and integrative modeling ^{80,83}. Protein therapeutics with the complexity in utilizing as drugs and synthetic peptides for the issues with chemical design, microbial lipopeptide with the semisynthetic approach for drug designing of novel therapeutics, reserves a sweet spot amongst the two.

Molecular dynamics simulation

Molecular dynamics simulation is a computational program for analyzing the dynamics and physical interaction at the molecular and atomic level. The role of atomistic computational simulation in drug discovery is relatable to the experimental results. The approach is capable to provide more obvious and deeper insight into the interaction of target protein with a ligand ⁸⁴.

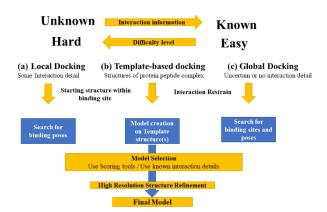


Figure 4. Level of complexity and types of molecular docking for protein-peptide docking.

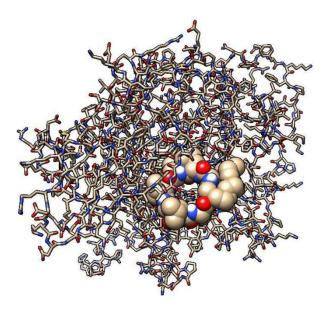


Figure 5. Molecular interaction of a cyclic peptide with target protein-Silhouette view (Efficient inhibition of the active site): Ballstick model for target protein docked by lipopeptide ligand in sphere form.

This includes the identification of allosteric and cryptic binding sites ⁸⁵. This is more unbiased approach as compared to the traditional docking method wherein the interaction is rigid while simulation entertains the dynamics of participating molecules and the surrounding ⁸⁶ (Figure 5). Hence this provides the validation of the docking study for interaction. It includes enhanced virtual-screening methods with the direct prediction of binding energy ⁸⁷.

Computer simulation methodology has also been successfully used for exploring the mechanism of action of certain drugs including large molecule inhibitors such as peptides and lipopeptides and the effect of mutation and drug resistance studies on target protein are of help in understanding the drug resistance ^{88,89}. The technique is also used for the prediction of speci-

ficity and selectivity towards the biological membranes. Molecular dynamics simulation study on lipopeptide fengycin was done to explore their higher selectivity for fungal membrane than bacterial membrane, hence the drug is majorly used as an antifungal compound ⁸⁹. In the current scenario simulation methods incurred with limitations in an approximation of required molecular forces and high computational cost. The future of computer-aided drug designing seems promising with the advancements of designed algorithms and power of computer facilities, wherein molecular dynamics simulation plays an important role ⁸⁷.

Conclusion

The drugs are majorly divided into two categories i.e., small molecule drugs used traditionally with oral bioavailability and molecular weight of less than 500 Dalton and large molecule biologics with molecular weight less than 5000 Dalton, which are not suitable for oral bioavailability and mostly delivered through injection. The small molecule inhibitors lack in reduced target selectivity due to the small size, hence offtargeting manifests in other side effects. Whereas, peptide therapeutics come with increased specificity for their targets due to multiple interactions. However, there is a need to explore such new categories of drugs and with reinvestigation on pharmaceutical properties of drugs with optimization of lead compounds for their bioavailability, metabolic instability and membrane permeability ^{9,90}.

This review is more focused on natural peptides such as lipopeptides of microbial origin which are composed of a hydrophobic (fatty acid moiety) and hydrophilic cyclic peptide core, which itself avails the multiple features of structural rigidity, membrane permeability, target specificity and membrane selectivity 63. Rather the research on synthetic peptides includes exhaustive lab work, which comes with multiple series of reactions to generate such complex therapeutics. The utilization of large molecules in computer-aided drug discovery is explored less due to the complex structures of such compounds like lipopeptide with cyclic peptide core with hexa to deca fatty acid side chain. But various drug discovery platforms are available to handle such complex molecules. Schrodinger LLC. Provide Maestro platform to perform molecular docking with extra precision mode and specifically designed application for peptide docking. Various free web servers such as Autodock Vina on Pyrx platform, DINC to perform incremented docking, fragmented docking, peptide docking servers such as PeptiDock, Z-Dock, M-Dock, and Rosie: TheRosetta docking application are compatible to handle docking studies of large molecules. Databases have also been available to access large molecules such as BioSurfDB, PepBank, THPdb, LppDB, Peptide Atlas, Antimicrobial peptide database etc.

Computational approach with peptides of natural origin brings the opportunity to screen and optimize the drug molecule for the desired pharmaceutical properties; though the advance computational methods must be coupled together to produce more obvious outcomes. This includes structural dynamics study of the interaction of drug molecule on target for a timescale manner and identification of principal components of the interaction. This gives the deeper insight to modify the drug through analogue-based drug discovery. Such studies are further explored towards a semi-synthesis approach of drug discovery; wherein whole molecule synthesis is replaced with just certain desired modification on the parent molecule to generate a more promising candidate drug. The article is composed of potential opportunities and challenges incurred in the field of drug discovery of large molecules.

Acknowledgement

We are thankful to the National Institute of Technology Raipur and Chhattisgarh Council of Science and Technology (CCOST) (Project number 2487/CCOST/MRP/2016, Raipur dated 25.01.2016), India for providing the necessary facilities to prepare the manuscript and permission to publish it.

Conflict of Interest

Authors declare no conflict of interest.

References

- Cragg GM, Newman DJ. Natural products: a continuing source of novel drug leads. Biochim Biophys Acta 2013 Jun 1;1830(6):3670-95.
- Pham JV, Yilma MA, Feliz A, Majid MT, Maffetone N, Walker JR, et al. A review of the microbial production of bioactive natural products and biologics. Front Microbiol 2019 Jun 20;10:1404.
- Bondaryk M, Staniszewska M, Zielińska P, Urbańczyk-Lipkowska Z. Natural antimicrobial peptides as inspiration for design of a new generation antifungal compounds. J Fungi (Basel) 2017 Aug 26;3(3):46.
- Balleza D, Alessandrini A, Beltrán García MJ. Role of lipid composition, physicochemical interactions, and membrane mechanics in the molecular actions of microbial cyclic lipopeptides. J Membr Biol 2019 Jun;252(2): 131-57.
- Ullman MA, Rotschafer JC. Glycopeptides, Lipopeptides, and Lipoglycopeptides. In: Drug Interactions in Infectious Diseases. Humana Press; 2011. P. 333-53.
- Cochrane SA, Vederas JC. Lipopeptides from Bacillus and Paenibacillus spp.: a gold mine of antibiotic candidates. Med Res Rev 2016 Jan;36(1):4-31.
- Inès M, Dhouha G. Lipopeptide surfactants: production, recovery and pore forming capacity. Peptides 2015 Sep 1;71:100-12.

- Meena KR, Kanwar SS. Lipopeptides as the antifungal and antibacterial agents: applications in food safety and therapeutics. BioMed Res Int 2015 Oct;2015.
- Caulier S, Nannan C, Gillis A, Licciardi F, Bragard C, Mahillon J. Overview of the antimicrobial compounds produced by members of the Bacillus subtilis group. Front Microbiol 2019 Feb 26;10:302.
- Deleu M, Paquot M, Nylander T. Effect of fengycin, a lipopeptide produced by Bacillus subtilis, on model biomembranes. Biophys J 2008 Apr 1;94(7):2667-79.
- Hue N, Serani L, Laprévote O. Structural investigation of cyclic peptidolipids from Bacillus subtilis by high-energy tandem mass spectrometry. Rapid Commun Mass Spectrom 2001 Feb 15:15(3):203-9.
- Kowall M, Vater J, Kluge B, Stein T, Franke P, Ziessow D. Separation and characterization of Surfactin isoforms produced byBacillus subtilisOKB 105. J Colloid Interface Sci 998 Aug 1;204(1):1-8.
- Sliwoski G, Kothiwale S, Meiler J, Lowe EW. Computational methods in drug discovery. Pharmacol Rev 2014 Jan 1;66(1):334-95.
- Lionta E, Spyrou G, K Vassilatis D, Cournia Z. Structure-based virtual screening for drug discovery: principles, applications and recent advances. Curr Top Med Chem 2014 Aug 1;14(16):1923-38.
- Lavecchia A, Di Giovanni C. Virtual screening strategies in drug discovery: a critical review. Curr Med Chem 2013 Aug 1;20(23):2839-60.
- Lau JL, Dunn MK. Therapeutic peptides: Historical perspectives, current development trends, and future directions. Bioorg Med Chem 2018 Jun 1;26(10):2700-7.
- 17. Farhadi T, Hashemian SM. Computer-aided design of amino acid-based therapeutics: A review. Drug Des Devel Ther 2018;12:1239.
- Lee AC, Harris JL, Khanna KK, Hong JH. A comprehensive review on current advances in peptide drug development and design. Int J Mol Sci 2019 May 14;20(10): 2383.
- An S, Fu L. Small-molecule PROTACs: An emerging and promising approach for the development of targeted therapy drugs. EBio Medicine 2018 Oct;36:553-562.
- Mojsoska B, Jenssen H. Peptides and peptidomimetics for antimicrobial drug design. Pharmaceuticals 2015 Jul 13;8(3):366-415.
- 21. Trosset JY, Carbonell P. Synthetic biology for pharmaceutical drug discovery. Dove Press 2015;6285-302.
- Iwatsuki M, Kinoshita Y, Niitsuma M, Hashida J, Mori M, Ishiyama A, et al. Antitrypanosomal peptaibiotics, trichosporins B-VIIa and B-VIIb, produced by Trichoderma polysporum FKI-4452. J Antibiot (Tokyo) 2010 Jun;63(6):331-3.
- Eswari SJ, Dhagat S, Yadav M. Computer-Aided Design of Antimicrobial Lipopeptides as Prospective Drug Candidates. CRC Press LLC; 2019. 146 p.
- Peypoux F, Bonmatin JM, Wallach J. Recent trends in the biochemistry of surfactin. Appl Microbiol Biotechnol 1999 May;51(5):553-63.

- 25. Eswari JS, Dhagat S, Kaser S, Tiwari A. Homology modeling and molecular docking studies of Bacillomycin and Iturin synthetases with novel ligands for the production of therapeutic lipopeptides. Curr Drug Discov Technol 2018 Jun 1;15(2):132-41.
- 26. Gu Q, Yang Y, Yuan Q, Shi G, Wu L, Lou Z, et al. Bacillomycin D produced by Bacillus amyloliquefaciens is involved in the antagonistic interaction with the plant-pathogenic fungus Fusarium graminearum. Appl Environ Microbiol 2017 Oct 1;83(19):e01075-17.
- 27. Pirri G, Giuliani A, Nicoletto S, Pizzuto L, Rinaldi A. Lipopeptides as anti-infective: a practical perspective. Open Life Sciences 2009;4(3):258-73.
- 28. Shebley M, Polepally A, Nader A, Ng JW, Winzenborg I, Klein CE, et al. Clinical pharmacology of elagolix: an oral gonadotropin-releasing hormone receptor antagonist for endometriosis. Clin Pharmacokinet 2020 Mar;59(3): 297-309.
- Craik DJ, Fairlie DP, Liras S, Price D. The future of peptide-based drugs. Chem Biol Drug Des 2013 Jan;81 (1):136-47.
- 30. Vlieghe P, Lisowski V, Martinez J, Khrestchatisky M. Synthetic therapeutic peptides: science and market. Drug Discov Today 2010 Jan;15(1-2):40-56.
- 31. Zhao L, Ren TH, Wang DD. Clinical pharmacology considerations in biologics development. Acta Pharmacol Sin 2012 Nov;33(11):1339-47.
- 32. O'Brien-Simpson NM, Hoffmann R, Chia CB, Wade JD. Antimicrobial and anticancer peptides. Front Chem 2018 Feb 6;6:13.
- 33. Jin G, Weinberg A. Human antimicrobial peptides and cancer. Semin Cell Dev Biol 2019 Apr;88:156-162.
- Karpiński TM, Adamczak A. Anticancer activity of bacterial proteins and peptides. Pharmaceutics 2018 Apr 30; 10(2):54.
- 35. Usmani S, Bedi G, Samuel JS, Singh S, Kalra S, Kumar P, et al. THPdb: Database of FDA-approved peptide and protein therapeutics. PLoS One 2017 Jul 31;12(7): e0181748
- Salmaso V, Sturlese M, Cuzzolin A, Moro S. Exploring protein-peptide recognition pathways using a supervised molecular dynamics approach. Structure 2017 Apr 4;25 (4):655-662.e2.
- 37. Diller DJ, Swanson J, Bayden AS, Jarosinski M, Audie J. Rational, computer-enabled peptide drug design: Principles, methods, applications and future directions. Future Med Chem 2015;7(16):2173-93.
- 38. Verschueren E, Vanhee P, Rousseau F, Schymkowitz J, Serrano L. Protein-peptide complex prediction through fragment interaction patterns. Structure 2013 May 7;21 (5):789-97.
- Fair RJ, Tor Y. Antibiotics and bacterial resistance in the 21st century. Perspect Medicin Chem 2014 Aug 28;6:25-64
- 40. Hancock RE. Cationic peptides: Effectors in innate immunity and novel Antimicrobials. Lancet Infectious Diseases 2001;1(3):156-64.

Computer-Aided Drug Discovery of Lipopeptides

- Kuppusamy R, Willcox M, Black DSC, Kumar N. Short cationic peptidomimetic antimicrobials. Antibiotics (Basel) 2019 Apr 18;8(2):44.
- 42. Jensen KJ. Peptide and protein design for biopharmaceutical applications. Wiley;2009. 306 p.
- 43. Xu WY, Tang J, Ji CJ, He WJ, Tan NH. Application of a TLC chemical method to detection of cyclotides in plants. Chinese Science Bulletin 2008;53(11):1671-4.
- Namjoshi S, Benson HAE. Cyclic peptides as potential therapeutic agents for skin disorders. Biopolymers 2010; 94(5):673-80.
- 45. Veber DF, Johnson SR, Cheng HY, Smith BR, Ward KW, Kopple KD. Molecular properties that influence the oral bioavailability of drug candidates. J Med Chem 2002 Jun 6;45(12):2615-23.
- Renukuntla J, Vadlapudi AD, Patel A, Boddu SHS, Mitra AK. Approaches for enhancing oral bioavailability of peptides and proteins. Int J Pharm 2013 Apr 15;447(1-2): 75-93.
- 47. Lawson ADG, Maccoss M, Heer JP. Importance of rigidity in designing small molecule drugs to tackle protein-protein interactions (PPIs) through stabilization of desired conformers. J Med Chem 2018 May 24;61(10): 4283-9.
- Lagassé HD, Alexaki A, Simhadri VL, Katagiri NH, Jankowski W, Sauna ZE, Kimchi-Sarfaty C. Recent advances in (therapeutic protein) drug development. F1000Res 2017:6.
- Malanovic N, Lohner K. Antimicrobial peptides targeting gram-positive bacteria. Pharmaceuticals (Basel) 2016 Sep 20;9(3):59.
- 50. Martínez de Tejada G, Sánchez-Gómez S, Rázquin-Olazaran I, Kowalski I, Kaconis Y, Heinbockel L, et al. Bacterial cell wall compounds as promising targets of antimicrobial agents I. Antimicrobial peptides and lipopolyamines. Curr Drug Targets 2012 Aug;13(9):1121-30.
- Greber KE, Ciura K, Belka M, Kawczak P, Nowakowska J, Bączeket T, al. Characterization of antimicrobial and hemolytic properties of short synthetic cationic lipopeptides based on QSAR/QSTR approach. Amino Acids 2018 Apr;50(3-4):479-485.
- Maget-Dana R, Thimon L, Peypoux F, Ptak M. Surfactin/iturin A interactions may explain the synergistic effect of surfactin on the biological properties of iturin A. Biochimie 1992 Dec;74(12):1047-51.
- 53. Maget-Dana R, Peypoux F Iturins, a special class of pore-forming lipopeptides: biological and physicochemical properties. Toxicology 1994 Feb 28;87(1-3):151-74.
- 54. Huttner B, Jones M, Rubin MA, Neuhauser MM, Gundlapalli A, Samore M. Drugs of last resort? The use of polymyxins and tigecycline at US veterans affairs medical centers, 2005–2010. PLoS One 2012;7(5):e36649.
- 55. Zhao H, Yan L, Xu X, Jiang C, Shi J, Zhang Y, et al. Potential of Bacillus subtilis lipopeptides in anti-cancer I: induction of apoptosis and paraptosis and inhibition of autophagy in K562 cells. AMB Express2018 May 9;8 (1):78.

- Eswari JS, Dhagat S, Yadav M. Computer-Aided Design of Antimicrobial Lipopeptides as Prospective Drug Candidates. CRC Press. 2019.
- Krogsgaard-Larsen P, Strømgaard K, Madsen U. Textbook of drug design and discovery. CRC Press; 2022. 452 p.
- 58. Ghasemi F, Fassihi A, Pérez-Sánchez H, Mehri Dehnavi A. The role of different sampling methods in improving biological activity prediction using deep belief network. J Comput Chem 2017 Feb 5;38(4):195-203.
- Merz KM, Ringe D, Reynolds CH. Drug design: structure- and ligand-based approaches. 1st ed. Cambridge, UK: Cambridge University Press, 2010.
- 60. Fosgerau K, Hoffmann T. Peptide therapeutics: current status and future directions. Drug Disc Today 2015 Jan 1;20(1):122-8.
- 61. Lewis RA. The Development of Molecular Modelling Programs: The Use and Limitations of Physical Models. In: Livingstone DJ, Davis AM. Drug Design Strategies: Quantitative Approaches.2011.p. 88-107.
- 62. Wu YS, Ngai SC, Goh BH, Chan KG, Lee LH, Chuah LH. Anticancer activities of surfactin potential application of nanotechnology assisted surfactin delivery. Front Pharmacol 2017 Oct 26;8:761.
- 63. Seydlová G, Svobodová J. Review of surfactin chemical properties and the potential biomedical applications. Cent Eur J Med 2008;3(2):123-33.
- Neves BJ, Braga RC, Melo-Filho CC, Moreira-Filho JT, Muratov EN, Andrade CH. QSAR-based virtual screening: advances and applications in drug discovery. Front Pharmacol 2018 Nov 13;9:1275.
- 65. Greber KE, Zielińska J, Nierzwicki L, Ciura K, Kawczak P, Nowakowska J, et al. Are the short cationic lipopeptides bacterial membrane disruptors? Structure-Activity Relationship and molecular dynamic evaluation. Biochim Biophys Acta Biomembr 2019 Jan;1861(1):93-9.
- 66. Anderson AC. The process of structure-based drug design. Chem Biol 2003 Sep 1;10(9):787-97.
- Dixon SJ, Stockwell BR. Identifying druggable diseasemodifying gene products. Curr Opin Chem Biol 2009 Dec;13(5-6):549-55.
- 68. Imming P, Sinning C, MeyerA. Drugs, their targets and the nature and number of drug targets. Nat Rev Drug Discov 2006 Oct;5(10):821-34.
- 69. Chartier M, Najmanovich R. Detection of binding site molecular interaction field similarities. J Chem Inf Model 2015 Aug 24;55(8):1600-15.
- Rishton GM. Nonleadlikeness and leadlikeness in biochemical screening. Drug Discov Today 2003 Jan 15;8 (2):86-96.
- Kirchmair J. Drug metabolism prediction. Wiley-VCH; 2014.
- 72. Walters WP. Going further than Lipinski's rule in drug design. Expert Opin Drug Discov 2012 Feb;7(2):99-107.
- 73. Wermuth CG, Aldous D, Raboisson P, Rognan D. The Practice of Medicinal Chemistry. 4th ed. Elsevier; 2015.

Yadav M and Eswari JS

- 74. Nicolaou CA, Brown N. Multi-objective optimization methods in drug design. Drug Discov Today Technol 2013 Sep;10(3):e427-35.
- 75. Ban TA. The role of serendipity in drug discovery. Dialogues in clinical Neuroscience. Dialogues Clin Neurosci 2006;8(3):335-44.
- Vamathevan J, Clark D, Czodrowski P, Dunham I, Ferran E, Lee G, et al. Applications of machine learning in drug discovery and development. Nat Rev Drug Discov 2019 Jun;18(6):463-77.
- Aungst BJ. Optimizing oral bioavailability in drug discovery: an overview of design and testing strategies and formulation options. Journal of pharmaceutical sciences 2017;106(4):921-9.
- Wermuth CG. Analogues as a Means of Discovering New Drugs. In: Fischer J, Ganellin CR. Analogue-Based Drug Discovery. Wiley; 2006.
- IUPAC, Fischer J, Ganellin CR. Analogue-Based Drug Discovery. Wiley; 2006. 575 p.
- Ciemny M, Kurcinski M, Kamel K, Kolinski A, Alam N, Furman OS, et al. Protein-peptide docking: opportunities and challenges. Drug Discov Today 2018 Aug;23(8): 1530-7.
- 81. Liu T, Pan X, Chao L, Tan W, Qu S, Yang L, et al. Subangstrom accuracy in pHLA-I modeling by rosetta FlexPepDock refinement protocol. J Chem Inf Model 2014 Aug 25;54(8):2233-42.
- 82. Lima AH, dos Santos AM, Alves CN, Lameira J. Computed insight into a peptide inhibitor preventing the induced fit mechanism of MurA enzyme from Pseudomonas aeruginosa. Chem Biol Drug Des 2017 Apr;89(4): 599-607.

- Marcu O, Dodson EJ, Alam N, Sperber M, Kozakov D, Lensink MF, et al. FlexPepDock lessons from CAPRI peptide–protein rounds and suggested new criteria for assessment of model quality and utility. Proteins 2017 Mar; 85(3):445-62.
- 84. Shan Y, Kim ET, Eastwood MP, Dror RO, Seeliger MA, Shaw DE. How does a drug molecule find its target binding site? J Am Chem Soc 2011 Jun 22;133(24):9181-3.
- Durrant JD, Keränen H, Wilson BA, McCammon JA. Computational identification of uncharacterized cruzain binding sites. PLoS Negl Trop Dis 2010 May 11;4(5): e676.
- 86. Hazuda DJ, Anthony NJ, Gomez RP, Jolly SM, Wai JS, Zhuang L, et al. A naphthyridine carboxamide provides evidence for discordant resistance between mechanistically identical inhibitors of HIV-1 integrase. Proc Natl Acad Sci USA 2004 Aug 3;101(31):11233-8.
- Durrant JD, McCammon JA. Molecular dynamics simulations and drug Discovery. BMC Biol 2011 Oct 28;9:71.
- 88. Li T, Froeyen M, Herdewijn P. Computational alanine scanning and free energy decomposition for E. coli type I signal peptidase with lipopeptide inhibitor Complex. J Mol Graph Model 2008 Jan;26(5):813-23.
- 89. Sur S, Romo TD, Grossfield A. Selectivity and mechanism of fengycin, an antimicrobial lipopeptide, from molecular dynamics. J Phys Chem B 2018 Mar 1;122(8): 2219-26.
- Singh SS. Preclinical pharmacokinetics: an approach towards safer and efficacious drugs. Curr Drug Metab 2006 Feb;7(2):165-82.